

# **Ordering Guide**

MODEL	OPTICS	CCT <sup>1</sup>	LUMENS <sup>2</sup>	LENGTH <sup>3</sup>	MOUNTING4	FINISH	OPTIONS
ADL-RO6-I	WRA				WM		
ADL-RO6-I Indirect	WRA = White Acrylic Ribbed Lens	27 = 2700K 80CRI 30 = 3000K 80CRI 35 = 3500K 80CRI 40 = 4000K 80CRI 50 = 5000K 80CRI 90 CRI add '9' Ex: 940 = 4000K @ 90 CRI  TUNABLE WHITE & COLOR'  2-Channel White 2DIM10 = for 0-10V 2DALI = for DALI 2DMX = for DALI 2DMX = for DMX 2PSQ = for Lutron 2SNS = for Signify 2CAS = for Casambi 3-Channel White 3DML = for DLM 3-Channel Color RGB 4-Channel Color/White RGBW 5-Channel Color/Warm White/Cool White RGBWW	LO = 615/ft (5W/ft, 119LPW) SO = 820/ft (7W/ft, 117LPW) HO = 1025/ft (9W/ft, 114LPW) Consult factory for additional lumen packages. All values nominal	4 = 4 ft 6 = 6 ft 8 = 8 ft For other enter row length (e.g. 48 = 48 ft)	WM = Wall Mount	W = White CC = Custom Color AMW = Anti-Nicrobial White	DIMMING DRIVERS  DIM10 = 0-10V (1.0%) - Standard  DIMSR = 0-10V (5.0%) Sensor Ready  DIMST = Step Dimming (40%/100%)  DALI = DALI (5.0%)  LUTRON™ DIMMING DRIVERS  LDE1 = Hi-Lume™ 1% EcoSystem™  LDE5 = 5-Series 5% EcoSystem™  L3DA3W = Hi-Lume™ 1% 3-Wire  LTEA2W = Hi-Lume™ 1% 2-Wire 120V  SENSORS & CONTROLS  ESN = Philips™ EasySense  DAY = Daylight Harvesting  OCC = Occupancy Sensor  CAS = Casambi Bluetooth control  VDO = Vive Sensor by Lutron  EMERGENCY  EMC = Emergency Circuit  GTD = Generator Transfer Device  EPC4 = 4W Emergency Battery Pack  EPC7 = 7W Emergency Battery Pack  EPC12 = 12W Emergency Battery Pack

<sup>&</sup>lt;sup>1</sup>Tunable white, tunable color and RGB/W options detailed on page 4.







<sup>&</sup>lt;sup>2</sup>Delivered Lumens are Standard Ouput (SO) and Low Output (LO) at 80+CRI 4000K CCT. Use the following multiplier to estimate delivered lumens at other CCTs: 2700K = 0.94, 3000K = 0.96, 3500K = 0.98, 5000K = 1.02. All values nominal. See page 3 for photometry.

 $<sup>^{\</sup>rm 3}\mbox{See}$  page 2 for actual fixture lengths and mounting locations.

<sup>&</sup>lt;sup>4</sup>See page 3 for mounting details.

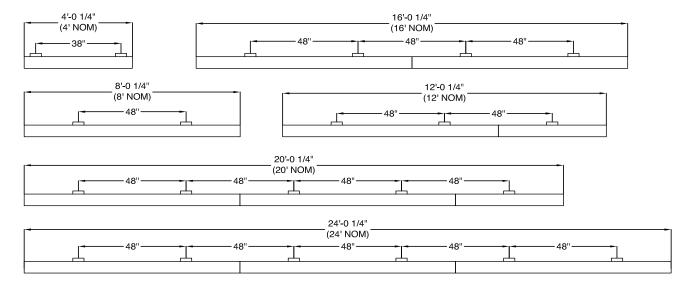


### **Individual Fixtures & Continuous Rows**

NOMINAL LENGTH	ACTUAL LENGTH	WALL BRKTS.	WALL O.C. 1	WALL O.C. 2	WALL O.C. 3+
4'	4' 1/4"	2	38"		
8'	8' 1/4"	2	48"		
12'	12' 1/4"	3	48"	48"	
16'	16' 1/4"	4	48"	48"	48"
20'	20' 1/4"	5	48"	48"	48"
24'	24' 1/4"	6	48"	48"	48"

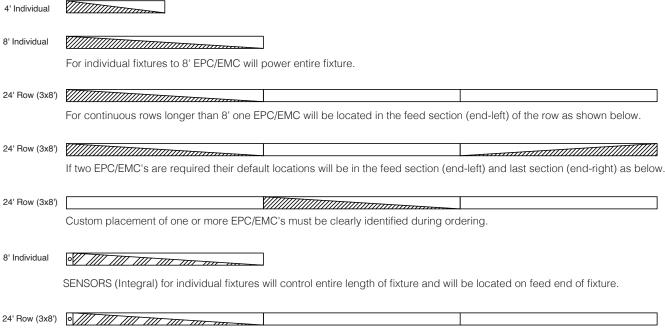
Individual fixtures and rows are continuously illuminated and joined with included aligner brackets and hardware. Lengths and mounting locations are shown below.

Individual fixtures up to 8' nominal and continuous rows up to 24' nominal are dimensioned as shown below. Continuous rows longer than 8' and patterns, including EPC/EMC and sensor locations must be approved prior to manufacturing.



# **Emergency & Sensor Locations**

EPC will control entire length of individual fixtures. Individual fixtures of differing lengths will deliver the same lumens under EPC power (a 4' fixture will deliver the same total lumens over half the length of an 8' fixture). EMC controlled individual fixtures will deliver lumens per foot as originally specified, unless dimmed at time of power loss. Consult factory for EMC dimming override device.

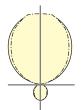


SENSORS for rows by default will control the feed section (end-left) of the row. Sensors can control more than an 8' section within a row. Consult factory for sensor/section options, or for multiple sensors in a continuous row.

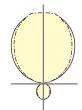


## **Photometry**

ADL-RO6-I-WRA-40-LO-4

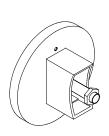


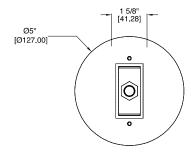
4000K CCT WATTS: 21 LUMENS: 2464 LPW: 117 Distribution: 92% Indirect 8% Direct ADL-RO6-I-WRA-40-SO-4

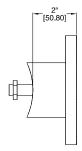


4000K CCT WATTS: 28 LUMENS: 3285 LPW: 117 Distribution: 92% Indirect 8% Direct

## **Wall Bracket Detail**







## **Specifications**

HOUSING: Extruded aluminum housing. Finished end caps are welded with no exposed hardware or knockouts.

**REFLECTOR**: Die-formed steel finished in highly reflective baked white enamel.

OPTICS: LED optimized white acrylic ribbed lens (WRA) is standard.

**LEDS**: LED modules in 30/35/40 & 50K CCT, 80 CRI (90CRI available). Lumen maintenance minimum L<sub>70</sub>= 50,000 hours. 3 SDCM color consistency. Zhaga™ compliant (Book 7). Field replaceable.

**DRIVER** Standard driver is Class 2 AOC 0-10V to 1%, 120/277V input, PF > 90%, THD < 20 @ 120V. Additional dimming protocols available. All drivers prewired from factory for connection to control system (by others). Field replaceable.

MOUNTING: Standard installation is wall mount with included mounting brackets and hardware. Requires single-gang j-box supplied by others.

**FINISH**: Aluminum fixture housing and steel components are finished in baked white enamel applied over a five-stage pretreatment process. Canopies and pendant stems are white enamel unless otherwise specified.

**CERTIFICATION**: Luminaires are cETLus listed conforming to UL STD. 1598 and certified to CSA STD C22.2 NO. 250.0. Suitable for dry & damp locations. Union Made in the United States of America. I.B.E.W. RoHS compliant.

Day-O-Lite, a division of SCW Corporation. All rights reserved. The Day-O-Lite logo is a registered trademark of SCW Corporation. Day-O-Lite reserves the right to change specifications without notice for product improvement.



Day-O-Lite offers a variety of tunable white and tunable color options for a range of human centric applications and budgets. It is recommended that a recognized authority on the benefits and best practices of tunable white be consulted prior to specification. As a rule, fewer channels will provide a basic level of performance for budget conscious applications. Conversely, an increased number of channels, a wider CCT range, higher CRI and more precise color consistency may be more appropriate depending on the application and desired results.

### **HOW TO SPECIFY**

Select from the various channel/control options below and insert desired Ordering Code into the COLOR TEMP column of the Ordering Guide on page 1. No need to add a dimming option as the codes include the chosen protocol.

### 2-CHANNEL TUNABLE WHITE OPTIONS

2700K - 6500K CCT range

1000L/ft LED modules @ 4000K

80+ CRI w/3SDCM color accuracy

10W/ft. nominal power

### **Ordering Codes**

2DIM10 for 0-10V control for DALI control 2DALI 2DMX for DMX control

2PSQ for Lutron Quantum control **2SNS** for control via Signify SNS sensors

for control via Casambi BLE wirelss devices 2CAS

#### LEGRAND BLANCO MULTI-CHANNEL OPTIONS

#### Blanco-2

Blanco-2 mixes two channels of white LEDs to approximate the blackbody curve for tunable white applications. CCT and intensity may be adjusted with controls by others.

3000K-5000K CCT range

1000L/ft LED modules @ 4000K

90+ CRI w/2SDCM color accuracy

10W/ft. nominal power

## **Ordering Codes**

**B2DLM** for DLM control

### Blanco-3

Blanco-3 mixes three channels of white LEDs across a wider range of color temperatures for more demanding tunable white applications. CCT and intensity may be adjusted with controls by others.

2700K-6500K CCT range

1000L/ft. LED modules @ 4000K

90+ CRI w/SDCM color accuracy

for DMX control RGB27 for DMX control w/2700K white

RGB30 for DMX control w/3000K white

RGB35 for DMX control w/3500K white RGB40 for DMX control w/4000K white

RGB50 for DMX control w/5000K white RGB65 for DMX control w/6500K white

Add Suffix **DAL** for DALI Control to codes above.

10W/ft. nominal power

## **Ordering Codes**

**Ordering Codes** 

RGB

**B3DLM** for DLM control

### **RGB & RGBW TUNABLE COLOR**

RGB = Red, Green, Blue color mixing LEDs

RGB/W = Red, Green, Blue + White of chosen CCT

Dimming form 100% to 1%.

90+ CRI w/3SDCM color accuracy

10W/ft. nominal power

# Notes:

RGB requires an RGB DMX or DALI controller (by others)

RGBW requires an RGBW DMX or DALI contoller (by others)

All channels on one driver is standard, if isolating the White from the RGB channels is desired please consult factory.

RGB and RGBW are not recommended for tunable white applications.

### **5-CHANNEL TUNABLE WHITE AND COLOR**

RGBWW = Red, Green, Blue, Warm White, Cool White.

Consult factory for RGBWW tunable white/color options.

Day-O-Lite makes no claims as to the psychological or physiological efficacy of the white color tuning options offered herein.