## Archiline\_W

Project: \_\_\_\_\_Type:



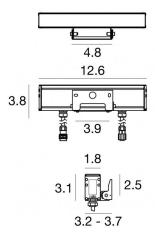
Linear | 6 x powerLED 13.2 W | CRI 80 | 2700K | Wide Flood | Anodized Aluminum | Wet location | 120V/277V on/off

IP6





Technical data	
Туре	Surface
Installation position	Wall lights
Installation environment	Outdoor
Light Source	LED
Optics	Wide Flood
Light emission direction	frontal
Power	13.2 W
Operation	120V/277V + None interface
Source lumens	1692 lm
ССТ	2700 K
Color rendering index	80 Ra
Safety class	Class 2
IP	IP67
IK	IK10
Glow wire test	850°
Direct mounting on normally flammable surfaces	Yes
CE	Yes
ETL	Yes
Driver included	Integral driver
Dimmable article	No
Directional	Swivelling
total angle (horizontal plane)	90 °
Tilting	No
Walk-over	No
Drive-over	No
Cable included	Yes
Cable length	0.66 ft
Resin potting	No
Type of light emission	Single emission
Net weight	2.43 lbs
Electrostatic discharge protection	4 KV
Surge protection	6 KV
Product technological characteristics	TCS - TVS
Ordinary temperature on the glass	104 °F



Finishing casing			
Material	Aluminum 6060		
Color	Anodized Aluminum		
Process	20 μm anodizing		

Finishing diffuser	
Material	Extra clear glass - Tempered
Color	transparent
Process	Silk-screening

Finishing bracket	
Material	AISI 316 steel
Color	steel

Cables Electrification		
IP (locked condition)	68	
Cable connector	Female Socket 3 Pin	
Cable connector	Male Plug 3 pin	

Notes:			

## Archiline\_W



Linear | 6 x powerLED 13.2 W | CRI 80 | 2700K | Wide Flood | Anodized Aluminum | Wet location | 120V/277V on/off | Base

LL-E92112-M-60

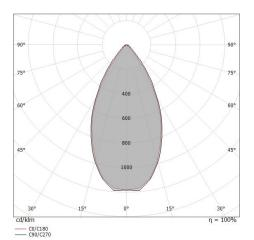
Single emission lines for outdoor application. The super warm LED light source with a wide flood light distribution is composed of 6 powerled LEDs with CCT of 2700 K and a CRI 80; the source luminous flux is 1692 lm, with a 128.2 lm/W nominal luminous efficacy.

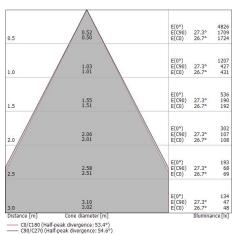
The device body is made of aluminium 6060 and features a anodised aluminum finish, processed by means of 20  $\mu$ m anodizing; the diffuser is made of extra clear glass - tempered with a silk-screening treatment. The ingress protection degree is IP67; the total weight is of 2.425 lbs.

The total absorbed power is 14.5 W. The power supply cable is included and features a 0.656 ft lenght.

and can be wall lights-mounted.

Compliant with the EN 60598-1 standard and its specific provisions.





## Energy efficiency class

This product contains a light source of energy efficiency class D.

Led features	
Light Output Ratio (LOR)	60 %
Source lumens	1692 lm
Delivered lumens	1020 lm
Power	14.5 W
Luminaire efficacy	70 lm/W
Color temperature	2700 K
Standard Deviation of Colour Matching	1.5 Step
Color rendering index	80 Ra
LED Life / Failure Ratio	
L70 B10 C0 361980h (at Ti 60 Ta 25 )	

UGR	
UGR axial	17.5
UGR transversal	14.3
X=4H   Y=8H	S=0.25H
Reflection factor	70/50/20

OPTICAL	
Light distribution symmetry	Symmetrical
C0/C180 optics	53°

## Archiline\_W



Archiline\_W | Lines | Accessories LL-E92112-M-60

Cable and connector  Length 78.74 in; ; cable gland: no; external diameter: 0.37 in;  colors: white - black - blue - green - brown - yellow-green.	<b>Code</b> E99057
Cable and connector  Length 196.85 in; ; cable gland: no; external diameter: 0.37 in;  colors: white - black - blue - green - brown - yellow-green.	<b>Code</b> E98147
Cable and connector  Length 393.7 in; ; cable gland: no; external diameter: 0.37 in;  colors: white - black - blue - green - brown - yellow-green.	<b>Code</b> E98146