inter•lux

CIRCOLO

L-Version

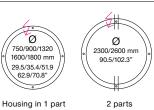
Circular aluminum profile, opal diffuser on the inside Housing:

Design: SATTLER, Patented

Ø 750/900/1320 1600/1800 mm

29.5/35.4/51.9 62.9/70.8"





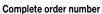




Total Height H 107 / 170 / 230 mm 4.2 / 6.7 / 9.0"

arts	70 mm /	2.7

Sizes 0 750 29.5" 36 3,109 8 17.6 228. xx xx xx xx xx xx xx		Size: L x W x H mm	n Inches	LED Watt	Lumen ¹	Weight	kg / lbs	Item No.	LED	Dimming	LED	Finishes	Power Supply cable	Total height	Mounting Version
0 1320 51.9" 63 5.620 20 44.0 230. xx xx xx xx xx xx xx	Sizes	Ø 750	29.5"	36	3,109	8	17.6	228.	x x.	x x.	X X.	x x.		x x x.	х
0 1600 62.9" 77 6,010 25 55.1 231.		Ø 900	35.5"	44	3,767	10	22.0	229.	x x.	x x.	x x.	XX.	x x x.	x x x.	Х
0 1600 62.9" 77 6,010 25 55.1 231. xx		Ø 1320	51.9"	63	5,620	20	44.0	230.	x x.	x x.	x x.	X X.	x x x.	x x x.	Х
0 1800 70.8" 86 8,351 30 66.0 238. xx xx xx xx xx xx xx		Ø 1600	62.9"	77	•	25	55.1	231.	x x.	x x.	x x.	X X.	x x x.	xxx.	Х
Dimming Standard Optional: Neutral-white 4000 K 020 K 02					•										
Dimming Standard Optional: O - 10 V Optional: Optional					·										
Standard					· ·										
Standard Optional: Optio					•										
Cold-white			107.0	100	10,002		117.0	200.	A A.	A A.	A A.	A A1	A A A.	A A A.	^
Cold-white S000 K X X X X X X X X X	ED		Standard	Ne	utral-white		4000 K	XXX.	40.	x x.	x x.	x x.	x x x.	x x x.	х
Warm-white	24V	(LED)	Optional:				5000 K	XXX.		x x.	XX.	XX.	XXX.	x x x.	Х
Ultra warm-white 2200 K Tunable white* 2700 - 6500 K RGB* '(available wift DMX or Casambi dimming only) Standard Optional: DMX LUTRON 3-wire / EcoSystem (contact factory)** CASAMBI XXX. XX. XX. XX. XXX. XXX. XXX. XXX.															
Tunable white* 2700 - 6500 K RGB* '(available with DMX or Casambi dimming only) Standard Optional: DMX LUTRON 3-wire / EcoSystem (contact factory)** CASAMBI CASAMBI CASAMBI Standard Optional: DMX LUTRON 3-wire / EcoSystem (contact factory)** CASAMBI CASAMBI CASAMBI Standard Optional: CASAMBI No second row of LED. Neutral-white 4000 K Cold-white 5000 K XXX XXX XXX XXX XXX XXX XXX XXX XX	CRI > 80								1						
Toluming Standard Optional: Optional: DMX LUTRON 3-wire / EcoSystem (contact factory)** CASAMBI Standard Optional: DMX LUTRON 3-wire / EcoSystem (contact factory)** CASAMBI Standard Optional: CASAMBI Standard Optional: DMX LUTRON 3-wire / EcoSystem (contact factory)** CASAMBI Standard Optional: Standard Optional: No second digit accordingly. Standard Optional: No second row of LED. Standard Optional: No second frow of LED Neutral-white Standard Optional: No second file Neutral-white Standard Optional: No second frow of LED Neutral-white Standard Optional: No second frow of LED Neutral-white Standard Optional: No secon											1				
Combinations up to 2 rows of LED possible. Standard Optional: No second fow of LED (Standard). For 2x rows of LED replace the second digit accordingly. "(available with mounting versions A, C & G only, Consult factory for driver quantity and dimensions) EED Standard Optional: No second row of LED No second row of LED No second with the 4000 K Cold-white 5000 K XXX. XX. XX. XX. XX. XX. XX. XX. XX. X						2700	- 0000 K		1 1 1		l				
Standard Optional: DMX LUTRON 3-wire / EcoSystem (contact factory)** CASAMBI **XX*** **XX** *XX** *XX*					5			AAAI	00.	A Ai	00.	A Ai	A A Ai	A A Ai	
Optional: DMX LUTRON 3-wire / EcoSystem (contact factory)** CASAMBI CASAMBI DMX LUTRON 3-wire / EcoSystem (contact factory)** CASAMBI XXX. XX. XX. XX. XX. XX. XX. XX. XX. X				*(ava	ailable with DMX or 0	Casambi dimn	ning only)								
Optional: DMX LUTRON 3-wire / EcoSystem (contact factory)** CASAMBI CASAMBI DMX LUTRON 3-wire / EcoSystem (contact factory)** CASAMBI XXX. XX. XX. XX. XX. XX. XX. XX. XX. X															
LUTRON 3-wire / EcoSystem (contact factory)** CASAMBI XXX* XX. XXX. X	Dimming														
Casamble Casamb			Optional:			Facturate		XXX.	X X.	31.	00.	X X.	XXX.	XXX.	Х
CASAMBI CASAMBI XXX. XX. 81. 00. XX. XXX. XXX. XXX. XXX. XXX. XXX.						-	#111	V V V	V V	71	00	V V	v v v	v v v	v
First digit indicates dimming protocol. Second digit indicates number of rows of LED. Codes shown with 1x row of LED (Standard). For 2x rows of LED replace the second digit accordingly. "(available with mounting versions A, C & G only. Consult factory for driver quantity and dimensions) LED 24V CRI > 80 Standard Optional: No second row of LED Neutral-white 4000 K XXXxxxxxxxxxxxxxxxxxxxxxxxxxxxxxxxxxx				•											
Codes shown with 1x row of LED (Standard). For 2x rows of LED replace the second digit accordingly. "(available with mounting versions A, C & G only. Consult factory for driver quantity and dimensions) LED Standard Optional: No second row of LED Neutral-white 4000 K Cold-white 5000 K Warm-white 3000 K Extra warm-white 2700 K Ultra warm-white 2200 K Tunable white 2700 - 6500 K RGB* Combinations up to 2 rows of LED possible. Select appropriate dimming code and change the second digit to a 2 for 2 rows of LED is controlled as into the RGB as DMX No second row of LED XXX. XX. XX. XX. XX. XX. XX. XX. XX. X	First digit indicat	es dimmina protocol	Second digit inc					A A A I	^ ^:	01.	00.	Λ Λι	A A A.	A A A.	^
Optional: Neutral-white	Codes shown wit	h 1x row of LED (Stan	ndard). For 2x ro	ws of LED replac	ce the second digit a										
Cold-white 5000 K	LED		Standard	No	second row o	f LED		x x x.	x x.	x x.	00.	x x.	x x x.	xxx.	Х
Warm-white Extra warm-white 2700 K	24V	(LED)	Optional:	Ne	utral-white		4000 K		XX.	x x.		XX.	XXX.	x x x.	Х
Extra warm-white Ultra warm-white 2200 K								XXX.	XX.	x x.		XX.	XXX.	x x x.	Х
Ultra warm-white Tunable white* RGB* 2700 - 6500 K x x x.	CRI > 80							XXX.	XX.			XX.	XXX.	XXX.	Х
Tunable white* RGB* 2700 - 6500 K X X X.															
RGB* XXX. XX. XX. XX. XX. XX. XX. XX. XX. X															
Combinations up to 2 rows of LED possible. Select appropriate dimming code and change the second digit to a 2 for 2 rows of LED Example, for 0-10V and 2x rows of 4000K: 238.40.52.40.11.270.170.A. Consult factory for wattage and lumens as well as enclosure/canopy dimensions. For fixtures with White + RGB with dimming code 32, the white LED is controlled as 1-10V, the RGB as DMX						2700	- 0000 K				1 1 1				
Select appropriate dimming code and change the second digit to a 2 for 2 rows of LED example, for 0-10V and 2x rows of 4000K: 238.40.52.40.11.270.170.A. Consult factory for wattage and lumens as well as enclosure/canopy dimensions. For fixtures with White + RGB with dimming code 32, the white LED is controlled as 1-10V, the RGB as DMX				nu	Ь			X X X:	X X.	X X.	00.	X X.	X X X.	X X X.	X
	Select appropriat Example, for 0-10 Consult factory fo	e dimming code and o V and 2x rows of 4000 r wattage and lumens	change the seco 0K: 238.40.52.40 s as well as encl	0.11.Z70.170.A. osure/canopy di	mensions.										
								x x x.	x x.	x x.	x x.	x x.	x x x.	x x x.	х













inter•lux

CIRCOLO

L-Version



Housing: Circular aluminum profile, opal diffuser on the inside

Design: SATTLER, Patented










	Housing	in	1	part
--	---------	----	---	------

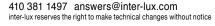
1 part 2 parts

3 parts

LED LED Finishes Item No. Dimming Power Total Mounting Supply height Version cable Optional **Finishes** Standard (Powder coated) 11 10 30 32 34 33 black fine textured crocodile black sand silver fine textured white anthracite **RAL 9010** 35 36 37 38 bronze fine textured gold brass copper Optional (Premium) X X X. XX. XX. XX XX. XXX. Х 22 27 brush-finished aluminum polished aluminium Consult factory for custom finishes Power Optional Supply Cable Standard Z 72 Z 70 Z 71 Z 73 Standard Separate power cable not (for mounting versions required XX. хх ххх Х XXX. XX. XX. XXX. F, K, R, T): 000 Z 74 Z 76 Z 75 steel current-carrying suspension cables orange red green **Total Height** 107 107mm (4.2") XXX. XX. хх. хх. x x x. Х X X **Total Height** H 107 / 170 / 230 mm 4.2 / 6.7 / 9.0" 80 / 140 / 200 mm 3.1 / 5.5 / 7.9" 170 170mm (6.7") XXX. XX. XX. X X XX. XXX. Х 230 230mm (9.0") XXX. XX. XX. XX. XXX. Х -▶ | B 70 mm / 2.7" From H 170mm(6.7") a second row of LEDs is recommend The 107mm(4.2") profile is only available for the 750mm-2300mm(29.5"-90.5")0 rings The 170mm(6.7") profile is only available for the 1320mm-3500mm(51.9"-137.8")0 rings The 230mm(9.0") profile is only available for the 3500mm(137.8")0 ring Х XXX. XX. XX. XX. XXX. XXX.















0

3500 mm

137.8

CIRCOLO

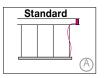
L-Version



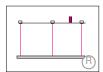
Housing: Circular aluminum profile, opal diffuser on the inside

Design: SATTLER, Patented

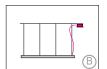




4/6-point straight suspension (5m/197" max.) with remote mounted drivers, separate power cable



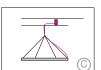
4-point straight suspension (5m/197" max.) with remote mounted drivers, current carrying suspension cables. (Up to Ø 1800mm/70.8")^{2, 3}



4-point suspension (5m/197" max.) with drivers in offset surface mounted canopy, separate power cable. (Up to Ø 2600mm/102.3")



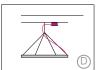
1-point suspension with drivers in pendant canopy PB 366, separate power cable from canopy down. (Up to Ø 1800mm/70.8")² (a) Max. 5m/ 196" + (b) Max. 3m/118"



1-point suspension (up to 197") with remote mounted drivers, separate power cable. (Up to Ø1800mm/ 70.8")



1-point suspension with drivers in pendant canopy PB 366, current-carrying suspension cables from canopy down. (Up to Ø 1800mm/70.8")²-3 (a) Max. 5m / 196" + (b) Max. 3m/118"

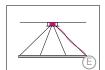


1-point suspension (up to 5m/197") with drivers in offset surface mounted canopy, separate power cable. (Up to Ø 1800mm/70.8")

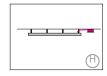


Semi-flush mounting (50mm /1.9" white standoffs) with remote mounted drivers, separate power cable (2997mm/118")

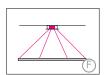
Ite



Drivers in center surface mounted canopy¹, separate power cable. (Up to Ø 1800mm/70.8")

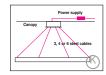


Semi-flush mounting (50mm /1.9" white standoffs) with drivers in offset surface mounted canopy, separate (2997mm/118")



3 parts

Drivers in center surface mounted canopy¹, current carrying suspension cables (Up to Ø 1800mm)².3

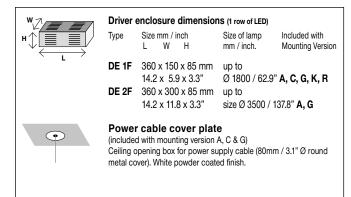


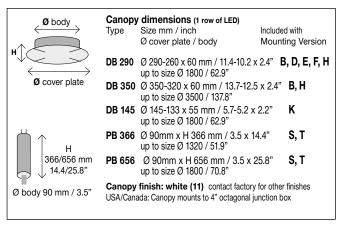
Small clamping canopy with 4 current-carrying cables and a remote mounted driver. (Up to Ø 1800mm /70.8")²

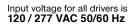
tem No.	LED	Dimming	LED	Finishes	Power Supply cable	Total height	Mounting Version

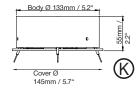
- 1 Mounting versions E & F = Minimum suspension height half the diameter of the light fixture, maximum suspension height two times the diameter of the light fixture
- 2 Only available with 1 row of LED.
- 3 Not in combination with RGB











Complete order number



| x x x. | x x x. | x x x. | Х |
|--------|------|------|------|------|--------|--------|---|

Optional



CASAMBI Xpress (Order separately. Available Q3 2019. Contact factory)
Casambi remote control / wireless wall-switch. The four buttons can control a fixture, multiple fixtures or a scene (programmable through the Casambi app). Up to 4 groups may be individually programmed. The switch can be magnetically attached to the provided wall mounting plate.

207. 00. 00. 00. 11 (white) 207. 00. 00. 00. 10 (black)



410 381 1497 answers@inter-lux.com inter-lux reserves the right to make technical changes without notice







Conforms to UL-STD 1598 Certified to CSA-STD C22.2 No.250.0-08

CIRCOLO L-Version