

ALUMINUM EXTRUSION



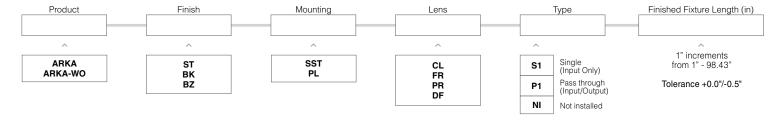


The ARKA is a 45-degree angled LED extrusion with a curved lens that produces a wide 130-degree beam angle for cove lighting applications. It is available in satin, black, and bronze finishes with two mounting hardware options. Lens options include clear, frosted, polar, and diffused. Combine ARKA with WhiteOptics to increase light output between 2-20%.

Finish



Part Number Builder



- If selecting WhiteOptics option, select ARKA-WO for Product
 - Field modifications must comply with Q-Tran's installation methods otherwise warranty is null & void
 - UL Listed when assembled with STRIP LEDs at Q-Tran
 - Corner/surface mount

 Suitable for installation in the storage area of a clothes closet when assembled as a fixture at Q-Tran facility (Not applicable for encapsulation or LED strips exceeding 4W/ft)











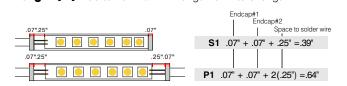
ALUMINUM EXTRUSION



Compatible Strips

	STATIC WHITE (SW)	STATIC WHITE INDIVIDUALLY ADDRESSABLE (SW-IA)	STOCKING	STATIC WHITE HIGH EFFICACY (SW-HE)	STATIC WHITE HIGH EFFICACY PLUS (SW-HE+)	DYNAMIC WHITE (DW)	DYNAMIC WHITE HIGH EFFICACY (DW-HE)	STATIC COLOR (SC)	WARM DIM (WD)	RGB	RGBW	RGBW HIGH EFFICACY (RGBW-HE)
	1.5W/ft 3.0W/ft 4.0W/ft 5.0W/ft 6.0W/ft	5.0W/ft	2.0W/ft 4.0W/ft 6.0W/ft	1.5W/ft 3.0W/ft 6.0W/ft 9.0W/ft	3.0W/ft 6.0W/ft	6.0W/ft	3.0W/ft 5.0W/ft 8.0W/ft	5.0W/ft	6.0W/ft	6.0W/ft	6.0W/ft	4.0W/ft 8.0W/ft
DRY	~	~	~	Not compatible with 9.0	~	~	Not compatible with 8.0	•	*	~	~	Not compatible with 8.0
DMP	Not compatible with 6.0			Not compatible with 9.0		~	Not compatible with 8.0	0.		~	~	Not compatible with 8.0
ENC												
WET	~		~		~	✓	~	~	~	✓		~
	Not compatible with 6.0		Not compatible with 6.0				Not compatible with 8.0	oj.			1	Not compatible with 8.

Length (in) Add to nominal LED length for fixture length

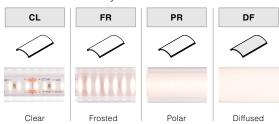


End Caps



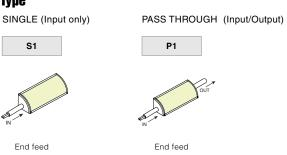


Lens with LED visibility



WhiteOptics Photometrics [Calculated L70(6k) - 70000 hours] Tested with SW24/5.0-DRY-30

	ARI	KA LM/FT	ARKA	A-WO LM/FT	ARKA-WO Lumen Increase		
	Satin	Black/Bronze	Satin	Black/Bronze	Satin	Black/Bronze	
Clear	432	410	439	438	2%	7%	
Frosted	426	404	431	425	1%	5%	
Polar	391	371	413	408	6%	10%	
Diffused	361	320	390	385	8%	20%	



Cut Off



Wire Way

