



Indoor | Surface | Output 70lm per single spot unit







Key applications

- ✓ Cabinet & furniture
- ✓ Display case
- ✓ Interior
- ✓ Retail display
- ✓ Shelving display
- ✓ Under cabinet

Key features

- ✓ Adjustable
- ✓ Diffusion: spotting
- ✓ Dry area
- ✓ Form factor: small
- ✓ High lumen efficacy
- ✓ IP20
- ✓ Lensed
- ✓ Output low: 1-500lm























L60/W25/H49.5/Ø23mm (L2.36/W0.98/H1.95/Ø0.91 in) Dimension

Nichia Chip

10°-40°(Adjustable) Beam angle Colours 3000K/4000K h-line

Bin/Step h-line 3-step MacAdam ellipse

CRI ≥90

Lifetime 50,000 hours @ 25°C (50,000 hours @ 77°F)

 $T_a = -20 \text{ to } 35^{\circ}\text{C } (T_c \text{ max} = 60^{\circ}\text{C})$ $T_a = -4 \text{ to } 95^{\circ}\text{F } (T_c \text{ max} = 140^{\circ}\text{ F})$ **Operating temp**

IP rating

Finish Black Anodized Cover/lens 10°-40°(Adjustable) Mounting Rail Bracket **Power feed** Hardwire tails Control Constant Voltage

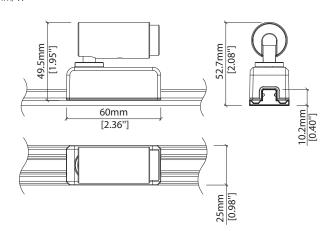


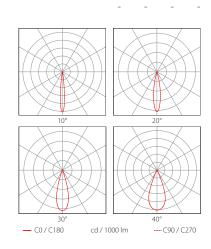
PERFORMANCE DATA @ 3000K

PERFORMANCE DATA @ 3000K										
Power consumption	Supply voltage	Supply current								
2W	24V DC	0.083A								

Adjustable(@40°) CRI R9 Rf Rg

h-line 100lm 50lm/W





Data derived from independent UKAS/IESNA LM-79-08 accredited testing of production samples.





FIXTURE

Model		Finish		Cover		Gra	de	Colour ((CCT)	!	Ρ	Cable Len	gth	Power	Feed	Lens	;	Control T	ype	Inp	ut
TWIGGY Track	OETT	Black Anodised	BA	No Cover	X	h–	h	3000K 4000K	30 40	IP20	20	1000mm (39.4in)	1000	Single no sheath tail	S00X	Adjustable (10-40°)	A4	No Controller	5	DC 24V	g
Code Example:																					
OETT	-	BA -	Χ	- h	-	30		-	20	-		1000 -	S00	OX -		A4	-	5 -	g		

1000mm (39.4in) Single no sheath tail Adjustable (10-40°) No Controller

ACCESSORIES

TWIGGY Track Black Anodised

Mounting Ac	cessories	DC Socket				
KKTR-01-0600	TWIGGY Track Rail Length 600mm	KKJB-10 TWIGGY Track DC Socket				
KKTR-01-0900	TWIGGY Track Rail Length 900mm	* Refer to DC Socket on Accessories pages				
KKTR-01-1200	TWIGGY Track Rail Length 1200mm					

3000K

h-

No Cover

LED ENGINE VARIANTS (LED STRIP TYPE)

Luminaire	Output	Lumen/module	W	Spec Doc	Dimension					
TWIGGY Track	Low	70	2	TWIGGY Track	L60/W25/H49.5/Ø23mm (L2.36/W0.98/H1.95/Ø0.91in)					

IP20

^{*} Refer to **Mounting accessories** on **Accessories** pages


^{*} Performance data: h-line, Adjustable @ 40°, 3000K

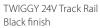




MOUNTING ACCESSORIES

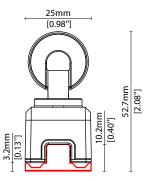
Note: Accessories are to be ordered separately with corresponding code shown below.





Track available in 3 length options, 600mm/900mm/1200mm.

KKTR-01-0600 600mm (23.6in) KKTR-01-0900 900mm (35.4in) KKTR-01-1200 1200mm (47.2in)



POWER FEED



KKJB-10 DC Power feed socket 24.5x25mm (0.96x0.98in) Black finish

