

SLM4I-3020DTW-L

4" Indirect Round Low Glare Reflector Dim-To-Warm LED Recess Retrofit, 9W, Airtight

Recess Lighting

Project Name		Туре
Location		
Quantity		Date
Contact/Phone		
Notes		

Features

Body

Durable airtight aluminum body with coved reflector for low glare.

LED Characteristics

This general application light fixture features a 9 watt LED module that maintains uniform intensity producing up to 450 lumens; with a typical CRI of 80+. Available in 3000 K color temperature.

Dimming

Color temperature dimming from 3000 K to 2000 K. This fixture is compatible with industry standard TRIAC/ELV dimmers (contact factory for listing of compatible dimmers).

Beam Spread

The fixture lens provides 100° beam spread.

Mounting

Includes two spring loaded clips to

attached to any ceiling material. The slim profile allows to be mounted under joists or duct work.

I FD Driver

Extruded aluminum hardwire box with 210mA dimmable class II electronic LED driver with 100-135V AC input. Includes an 18" plenum rated FT6 wire from driver to fixture.

Quick Connect push-in terminals

Three "Quick connect" push-in terminals for fast and easy wiring.

Operating Temperature

-20°C~40°C (-4°F~104°F)

Environment

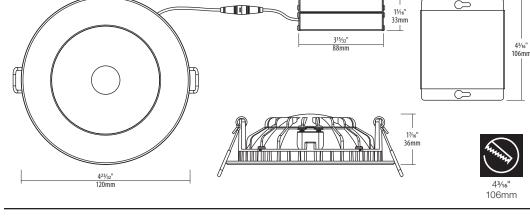
- Suitable for damp locations.
- Suitable for insulated ceiling applications.

SPECIFICATION						
Application	Ceiling Recess Mount					
Approved Location	Damp					
Beam Angle	100°					
CCT	3000 K ~ 2000 K					
Certification	cETLus					
Class II	Yes					
Color	WH					
CRI	80+					
Dimming	Yes					
Dimming Tech	TRIAC/ELV					
Hole Cut	Ø 4 ³ /16" (106mm)					
Innut	100-135V AC, 60Hz,					
Input	0.09A					
Lumens	Up to 450					
Lumens per Watt	Up to 50					
Power Factor	>0.97					
Projected Life	70% @ 50,000 hrs					
Warranty	Lifetime					
Wattage	9W					



Description

The SLM4I-3020DTW-L is a 9 watt 4" indirect low glare reflector dim-to-warm LED light fixture for recess retrofit application. It is a high-performance, easy to install downlight solution that offers good light output, energy-efficiency and streamlined design. Suitable for damp locations.











Notes: Accessories are sold separately. For additional options please consult your Liteline representative

Due to our continued efforts to improve our products, product specifications are subject to change without notice.

Ordering Guide



Accessories



SLM-60-FC

60" Flexible connector, for use with SlimLED fixtures.



P-4020

4¼" Round pre-mounting plate with driver attachment clip, for 4" SlimLED round fixtures.



P-NCMK-1

New construction mounting kit. Includes hanger bars, brackets and screws.



VRF-1

Vapour barrier extender. For use in new construction applications.



VBE-4

Vapour barrier extender. For use in remodel applications.



ARF-

Vapour barrier extender. For use in remodel applications.



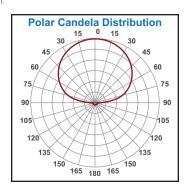
VBE-3

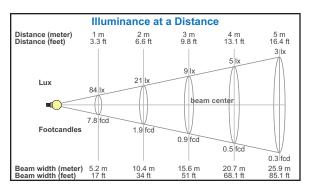
Vapour barrier extender. For use in remodel applications.

Photometry

SLM4I-3020DTW-L: 4" Indirect LED, round, dim-to-warm.

Zonal Lumen Summary				
Zone	Lumens	% Luminaire		
0-30	67.1	20.5%		
0-40	112.9	34.5%		
0-60	215.5	65.8%		
60-90	94.4	28.8%		
70-100	51.5	15.7%		
90-120	9.0	2.8%		
0-90	309.9	94.6%		
90-180	17.9	5.4%		
0-180	327.8	100%		





Compatible Dimmers

Brand	Model	Maximum Number of Fixtures per Dimmer
	DVELV-300P	25
	SELV-300P	25
	NTELV-300	25
Lutron	NTELV-600	50
Lutron	MAELV-600	50
	MRF2-6ND-120	14
	DV600	10
	D-600P	10
	VPE04	13
	6615	22
	VPE06	52
Leviton	VRE06	52
	6672	4
	6674	10
	IPE04	11
Cooper	SAL06P-W-K	12
	HCL453PTC	32
Pass &	HCL453PW	32
Seymour	H703-PTU set to f	8
	H703-PTU set to R	62