PROJECT: TYPE DATE:

CATALOG NUMBER LOGIC:



*Lamp details available on the 3rd page.

CATALOG NUMBER LOGIC

Example: BSL - MR - 359 - BLW - C - 24 - TRSS150 - 120

MATERIAL

Aluminum

SERIES

BSL - Louvered Bollard Star

SOURCE

MR - MR16 Lamp

LAMP TYPE

0 - MR16 HALOGEN LAMP (Furnished by others)

MR16 LED (This choice requires lamp number selection)*

FINISH (See page 2 for full-color swatches)

Standard Finishes (BZP, BZW, BLP, BLW, WHP, WHW, SAP, VER)

Premium Finish (ABP, AMG, AQW, BCM, BGE, BPP, CAP, CMG, CRI, CRM, HUG, MDS, NBP, OCP, RMG, SDS, SMG, TXF, WCP, WIR)

Also available in RAL Finishes

LOUVER

C - 30° Angle, Round Pattern

OVERALL HEIGHT

Add per 6" increments for 18", 24", or 30"

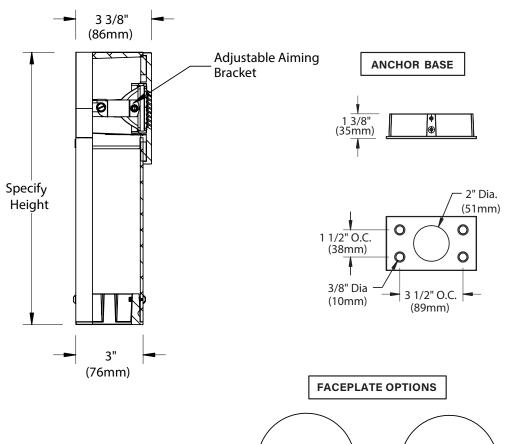
OPTIONS

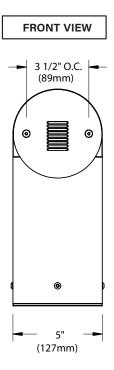
TRSS75-120 - Integral 75VA Electronic 120V Transformer

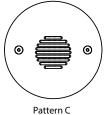
TRSS75-230 - Integral 75VA Electronic 230V Transformer

TRSS75-277 - Integral 75VA Electronic 277V Transformer

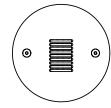
DATE: PROJECT: TYPE:







Pattern C (30° Angle, Round Pattern)



Pattern D (30° Angle, Rectangular Pattern)

STANDARD FINISHES



<u>Click Here</u> to view larger, full-color swatches of all available finishes on our website.

PREMIUM FINISHES



B-K LIGHTING

MADE IN THE USA

559.438.5800 | INFO@BKLIGHTING.COM | BKLIGHTING.COM

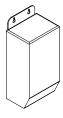


By SORAA™

B-K Lamp # 359	Mfg. #: MR16-	CBCP (cd): 8000	Distance Beam Dia. feet (50% CBCP) Footcandles
Base: GU5.3 Bi-Pin	SM16-07-10D-827-H1	CRI: >90	3' 0.5' 634
Input Voltage: 12V	Wattage: 7.5W	Power Factor: 0.92	9' 1.6' 69
CCT: 2700K	Lamp Efficacy: 77 (Lm/W)	Dimmable: Yes	12' 2.1' 40
Beam: 10° Spot	Rated Life: 35,000 hrs	Lumens: 575	2.6' 23
B-K Lamp # 361	Mfg. #: MR16-	CBCP (cd): 3170	Distance Beam Dia. feet (50% CBCP) Footcandles
Base: GU5.3 Bi-Pin	SM16-07-25D-827-H1	CRI: >90	3' 1.3' 251
Input Voltage: 12V	Wattage: 7.5W	Power Factor: 0.92	6' 2.7' 63 9' 4.0' 27
CCT: 2700K	Lamp Efficacy: 80 (Lm/W)	Dimmable: Yes	9' 4.0' 27 12' 5.3' 16
Beam: 25° Narrow Flood	Rated Life: 35,000 hrs	Lumens: 600	15' 6.7' 9
B-K Lamp # 362	Mfg. #: MR16-	CBCP (cd): 1550	Distance Beam Dia. (50% CBCP) Footcandles
Base: GU5.3 Bi-Pin	SM16-07-36D-827-H1	CRI: >90	3' 1.9' 119
Input Voltage: 12V	Wattage: 7.5W	Power Factor: 0.92	6' 3.9' 30 9' 5.8' 13
CCT: 2700K	Lamp Efficacy: 80 (Lm/W)	Dimmable: Yes	12' 7.8' 7
Beam: 36° Flood	Rated Life: 35,000 hrs	Lumens: 600	9.7' 4
B-K Lamp # 363	Mfg. #: MR16-	CBCP (cd): 8400	Distance Beam Dia. feet (50% CBCP) Footcandles
Base: GU5.3 Bi-Pin	SM16-07-10D-830-H1	CRI: >90	3' 0.5' 666
Input Voltage: 12V	Wattage: 7.5W	Power Factor: 0.92	6' 1.0' 168
CCT: 3000K	Lamp Efficacy: 80 (Lm/W)	Dimmable: Yes	9' 1.6' 72 12' 2.1' 42
Beam: 10° Spot	Rated Life: 35,000 hrs	Lumens: 600	15' 2.6' 24
B-K Lamp # 365	Mfg. #: MR16-	CBCP (cd): 3300	Distance Beam Dia. feet (50% CBCP) Footcandle
Base: GU5.3 Bi-Pin	SM16-07-25D-830-H1	CRI: >90	3' 1.3' 266
Input Voltage: 12V	Wattage: 7.5W	Power Factor: 0.92	6' 2.7' 67 9' 4.0' 29
CCT: 3000K	Lamp Efficacy: 84 (Lm/W)	Dimmable: Yes	12' 5.3' 17
Beam: 25° Narrow Flood	Rated Life: 35,000 hrs	Lumens: 630	15' 6.7' 10
B-K Lamp # 366	Mfg. #: MR16-	CBCP (cd): 1650	Distance Beam Dia. (50% CBCP) Footcandles
Base: GU5.3 Bi-Pin	SM16-07-36D-830-H1	CRI: >90	3' 1.9' 125
Input Voltage: 12V	Wattage: 7.5W	Power Factor: 0.92	6' 3.9' 32 9' 5.8' 14
CCT: 3000K	Lamp Efficacy: 84 (Lm/W)	Dimmable: Yes	12' 5.8 14 7.8' 8

PROJECT: DATE: TYPE:

Accessories (Configure separately)







TR Series

Power Pipe

UPMRM

SPECIFICATIONS

7.5W Teflon® coated, 18AWG, 600V, 250° C rated and certified to UL 1659 standard.				
ow voltage transformer.				
rusion with four (4)				
mounting with two (2)				
hermetically sealed orward throw.				
ps. Halogen sourced				
e angles. Optional				
lickel alloy contacts				
s (hardware by others). rrosion resistance.				
le treated for additional				
im components prior to er coat or metal finish terial.				
compliant. Suitable for 66 Rated. Made in the				
s (hardware rosion resisule treated for m componer coat or m terial.				



