Specification sheet 1/3

SILVERBACK WALL

Project name:

Notes:

Notes:

Design

KiBiSi

Product description

The Silverback is designed by KiBiSi, KiBiSi is a concatenation of the names of the companies of the 3 key designers. "Ki" comes from Lars Larsen's Kilo Design, "Bi" from Bjarke Ingels' firm of architects BIG, and "Si" from Jens Martin Skibsted's agency Skibsted ID.

The fixture emits diffused light. The curved opal diffuser provides soft, pleasant, primarily downward directed room lighting. The Silverback blends into its surroundings like a chameleon. The semi-transparent metalized rear side of the diffuser reflects the surroundings. It merges seamlessly into its environment—a shining halo illuminates the wall and draws the background into the fixture. This adds a floating dimension to the installation. It's discreet and simple design unpretentiously suits all types of architecture, ensuring authentic adaptation to the surroundings.

The Siverback suspended fixture is available in 2 sizes: 11.6" and 17.3". It is also complemented with a ceiling and wall mounted versions.

Variant options

Dimension	Light source	Lumen	Voltage frequency
11,6 IN	LED 3000K 33W	2401	120-277V/60HZ
17.3 IN	LED 3000K 9.8W	863	

Specification notes

a. 11.6 IN size available only in 10W.

b. 17.3 IN size available only in 33W.

Light description

Light distribution is spherical and 100% glare-free. Direct view of the light source is prevented to eliminate glare. Reflected light through the semi-transparent metalized upper section. High luminance in center of diffuser fading towards outer diameter to reveal curvature in luminaire body. Metallized section reflects surroundings. Standard CCT in 3000K, controlled by electronic driver.

Mounting

Mounts onto a 4" octagonal outlet box. The shade attaches to mounting frame with three integral clips engaged with a twist-lock rotation. Electronic, constant current, class II driver for 120-277V operation and 0-10V dimming control housed inside luminaire. 11.6" size meets ADA requirements for less than 4" projection from the wall.

Information

Electrical:

System Wattage: 10W or 33W
LED Wattage: 9 W or 30 W
Delivered lumens: 863 - 2,117
Efficacy: 86.3 Im/W - 64.2 Im/W
Certifications: CLUs, Damp Location
Protection class IP20
Controllability: 0-10V Dimming
Color Rendering: Raze90

Other functions

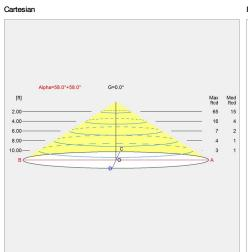
LED in 2700K, 4000K and 5000K. Alternative dimming controls. Tunable white system.

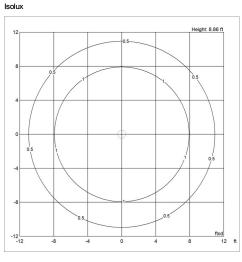
Specification notes

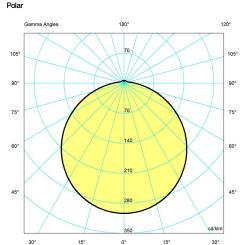
a. 11.6 IN size available only in 10W.b. 17.3 IN size available only in 33W.

Light distribution diagrams

For the full data set on all variants, see louispoulsen.com.







Material

Shade front is high transference, opal acrylic 0. 08 IN thick. Shade rear is metallized and translucent polycarbonate, 0. 08 IN thick. Materials are UV resistant to prevent fading. 11. 6 IN housing is die-cast aluminium 0. 1 IN thick. 17. 3 IN housing is die stamped steel 0. 06 IN thick. Canopy is spun aluminum, 0. 03 IN thick.

Weight

Min: 3.556 lbs Max: 5.313 lbs

Dimensions

11,6 IN, 17.3 IN

Finish

Opa

Voltage

120-277V/60HZ

Specification sheet

Variant options

Dimension	Light source	Lumen	Voltage frequency	Variant number
17.3 IN	LED 3000K 33W	2401	120-277V/60HZ	5743912515
11,6 IN	LED 3000K 9.8W	863	120-277V/60HZ	5743912528