

FEATURES:

- Architectural luminaire with direct or indirect distribution.
- Light source: LED board (5.5"/11"/22"/24").
- Diffused illumination is provided by high efficiency frosted opal lens.
- Suitable for surface, suspended and recessed installations.
- Extruded aluminum body comes with white, black or grey finish.
- Also available with custom color options or vinyl decals.
- LED Strips are rated for 60,000hrs. L80 with +85 CRI.
- Has a proven record in office, commercial and retail installations.
- Custom modifications are available.
- ED luminaires are certified to CSA and UL Standards.

reinventlight

SPECIFICATION:

ED TRIAD+	SIZE SOURCE RAD	OIANCE VOLTAGE DRIVER -	MOUNTING LENS -	FINISH CCT OPTIONS - OPTIONS
		Enter the Product Code into the box	es above.	
SIZE	SOURCE	RADIANCE	VOLTAGE	DRIVER
2x2x2 Feet	25WLED	DD - Direct (100%Down)	□ 120V	ST - Standard
3x3x3 Feet	☐ 50WLED	☐ ID - Indirect (100%Up)**	☐ 277V	DL - 0-10V Dimming (1%)
4x4x4 Feet	☐ 75WLED*	*Light Distribution.	☐ 347V*	DA - DALI
*	* Available for 3 & 4 Feet.	**Suspended Configuration only.	*Not available for all configurations.	*
* Specify required length.				* Please specify dimming method (ELV).

MOUNTING

** Custom angles are available.

S4-Suspension 4Feet S6-Suspension 6Feet Feet* WM - Wall Mount ☐ SF - Surface Mount

RT - Recessed Trimless *Please specify required Length.

LENS

WH - White OP - Opal BK - Black GR - Grey

CF - Custom RAL#

☐ VD - Vinyl Decal*

* Please provide 600dpi Image.

FINISH

CCT

30K - 3000Kelvin

35K - 3500Kelvin

40K - 4000Kelvin

TW - Tunable White**

(2700K-6500K)

*Other options are available. **Available with Dali controls

OPTIONS

■ No Options*

90 CRI

DS-Daylight Sensor

DC - Dual Circuit**

OS - Occupancy Sensor

DOS - Daylight & Occupancy Sensor

*Leave Empty.

**Down /Up Control separately.

***Combination example (90CRI/DS).

LUMEN OUTPUT:

Watts	30K	35K	40K
25W	2610 lm	2650 lm	2690 lm
50W	5150 lm	5250 lm	5380 lm
75W	7720 lm	7875 lm	8030 lm

Project: Type:



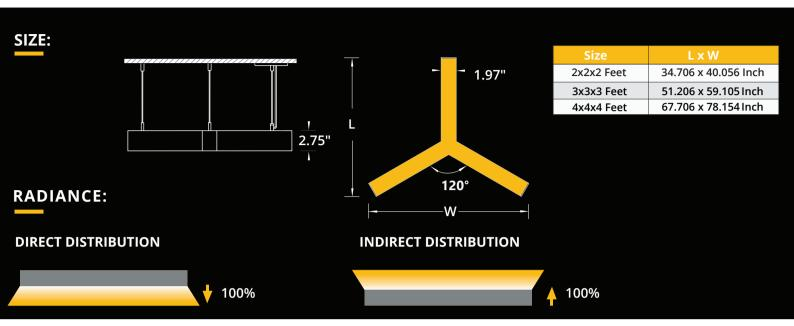
905-830-0339 / 1-800-667-9281

info@edisonlighting.ca



www.edisonlighting.ca

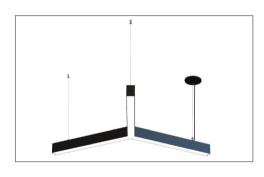




MOUNTING:



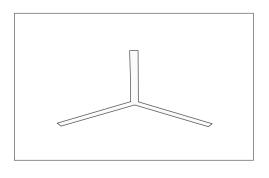
SURFACE MOUNT



SUSPENDED



WALL MOUNT



RECESSED TRIMLESS



905-830-0339 / 1-800-667-9281



info@edisonlighting.ca



www.edisonlighting.ca