

## **FEATURES:**

- Architectural linear luminaire with direct or direct/indirect distribution.
  - Light source: LED board (5.5"/11"/22"/24").
- Diffused illumination is provided by regressed opal lens.
- Available for row mounted installations in various lengths.
- Suitable for surface, suspended and recessed trimless installations.
- Extruded aluminum body comes with white, black or grey finish.

## Also available with custom color options or vinyl decals. LED Strips are rated for 60,000hrs. L80 with +85 CRI. Has a proven record in office, commercial and retail installations. Custom modifications are available. ED luminaires are certified to CSA and UL Standards. reinventlight SPECIFICATION: SOURCE RADIANCE VOLTAGE DRIVER MOUNTING LENS **FINISH OPTIONS ED VECTOR2+** Enter the Product Code into the boxes above. SIZE **RADIANCE VOLTAGE DRIVER SOURCE** Feet DD - Direct (100%Down) 120V ST - Standard 5W/Ft LED DL - 0-10V Dimming (1%) ■ UD - Uneven(70%Down/30%Up)\*\* 277V 7W/Ft LED ■ 10W/Ft LED 347V\* DA - DALI \*\*Suspended Configuration only. \*Not available for all configurations. EC - Emergency Circuit ☐ EM - Emergency\*\* \* Please specify dimming method (ELV). \*\*Battery Pack per 4Feet section **FINISH MOUNTING LENS** CCT **OPTIONS** WH - White S4-Suspension 4Feet 30K - 3000Kelvin No Options\* OR - Opal Regressed BK - Black S6-Suspension 6Feet 35K - 3500Kelvin 90 CRI Feet\* GR - Grey 40K - 4000Kelvin DS-Daylight Sensor WM - Wall Mount CF - Custom RAL# TW - Tunable White\*\* DC - Dual Circuit\*\* ■ VD - Vinyl Decal\* (2700K-6500K) OS - Occupancy Sensor SF - Surface Mount \* Please provide 600dpi Image. \*Other options are available. DOS - Daylight & Occupancy Sensor \*\*Available with Dali controls. RT - Recessed Trimless \*Leave Empty. \*\*Down /Up Control separately. \*\*\*Combination example (90CRI/DS). \*Please specify required Length. **LUMEN OUTPUT W/Ft:**

Watts	30K	35K	40K
5W	515 lm	525 lm	535 lm
7W	720 lm	735 lm	750 lm
10W	1030lm	1050 lm	1080 lm

Project: Type:



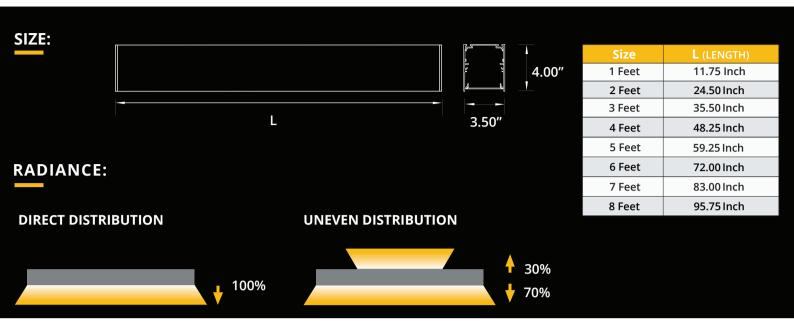
905-830-0339 / 1-800-667-9281

info@edisonlighting.ca

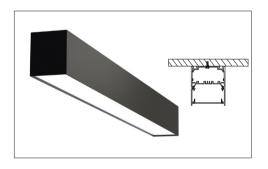


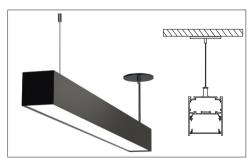
www.edisonlighting.ca

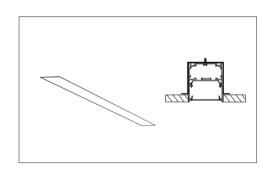




## **MOUNTING:**



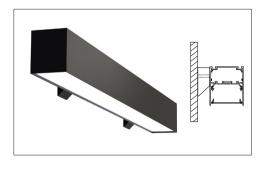


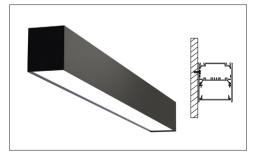


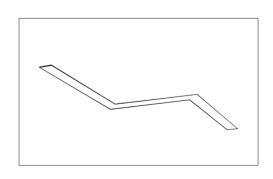
**SURFACE MOUNT** 

**SUSPENDED** 

**RECESSED TRIMLESS** 







WALL MOUNT

**WALL FLUSH** 

90° LEFT/90° RIGHT

905-830-0339 / 1-800-667-9281



info@edisonlighting.ca



www.edisonlighting.ca