

#### **FEATURES:**

- Architectural linear luminaire with direct or direct/indirect distribution.
- Light source: LED board (5.5"/11"/22"/24").
- Diffused illumination is provided by frosted opal lens.
- Available for row mounted installations in various lengths.
- Suitable for suspended, wall mounted installations.
- Extruded aluminum body comes with white, black or grey finishes.
- Also available with custom color options or vinyl decals.
- LED Strips are rated for 60,000hrs. L80 with +85 CRI.
- Has a proven record in office, commercial and retail installations.
- Custom modifications are available.
- ED luminaires are certified to CSA and UL Standards.

reinventlight

#### SPECIFICATION:

ED VECTOR5+	SIZE -	SOURCE	RADIANCE	VOLTAGE -	DRIVER	MOUNTING —	LENS -	FINISH	- CCT	OPTION	<u>1S</u>
Enter the Producct Code into the boxes above.											

		Effect the Froducet code into the boxe.	s above.	
SIZE	SOURCE	RADIANCE	VOLTAGE	DRIVER
Feet	☐ 5W/Ft LED	☐ ED - Even(50%Down/50%Up)	☐ 120V	ST - Standard
	☐ 10W/Ft LED	UD - Uneven(70%Down/30%Up)	☐ 277V	DL - 0-10V Dimming (1%)
	☐ 15W/Ft LED	DD - Direct (100%Down)	347V*	DA - DALI
		☐ ID - Indirect (100%Up)	*Not available for all configurations.	*
		*Light Distribution.		EC - Emergency Circuit
				EM - Emergency**
				* Please specify dimming method (ELV).

# \*\*Battery Pack per 4Feet section.

# MOUNTING

- S4-Suspension 4Feet S6-Suspension 6Feet
- □ s □ Feet\*
- WM Wall Mount
- WF Wall Flush

## **LENS**

- OP Opal

### PR - Prismatic

- - VD Vinyl Decal\*

**FINISH** 

\* Please provide 600dpi Image.

WH - White

BK - Black

GR - Grey

CF - Custom RAL#

### CCT

- 30K 3000Kelvin
- 35K 3500Kelvin
- 40K 4000Kelvin
- ☐ TW Tunable White\*\* (2700K-6500K)

#### **OPTIONS**

- No Options\*
- 90 CRI
- DS-Daylight Sensor
- DC Dual Circuit\*\*
- OS Occupancy Sensor
- DOS Daylight & Occupancy Sensor

- \*\*Down /Up Control separately
- \*\*\*Combination example (90CRI/DS)

#### **LUMEN OUTPUT W/Ft:**

Watts	30K	35K	40K
5W	535 lm	550 lm	565 lm
10W	1070 lm	1100 lm	1130 lm
15W	1610lm	1650 lm	1690 lm

Project: Type:



905-830-0339 / 1-800-667-9281

info@edisonlighting.ca



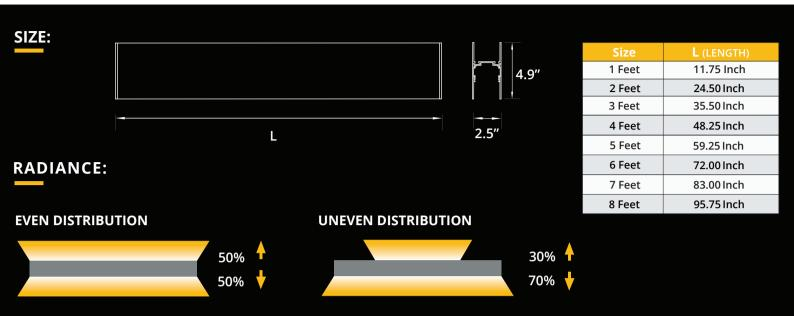
www.edisonlighting.ca

<sup>\*</sup>Please specify required Length.

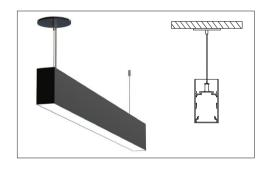
<sup>\*</sup>Other options are available. \*\*Available with Dali controls

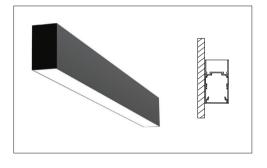
<sup>\*</sup>Leave Empty.





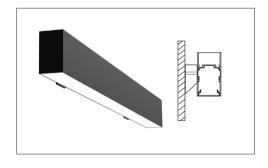
## **MOUNTING:**





**SUSPENDED** 

**WALL FLUSH** 



**WALL MOUNT** 

90° LEFT/90° RIGHT WITH

905-830-0339 / 1-800-667-9281



info@edisonlighting.ca



www.edisonlighting.ca