MEDMASTER[™] TROFFER

MT SERIES

PRODUCT FEATURES:

» Recessed mount – Flange or Grid; 2'×2', 2'×4'

- » High-output, high-CRI LED lamp options
- » NSF2 rating for ease of wipe-down cleaning

MT24

PROJECT INFORMATION Job Name ______ Fixture Type______ Catalog Number______ Approved by ______

SPECIFICATIONS

HOUSING/REFLECTOR: Fabricated aluminum construction. Matte white powder coat finish with five-stage pre-treatment.

MT22

LENS: Extruded frosted acrylic.

ELECTRICAL: Serviceable mid-power LED array. Available 3000K, 3500K, 4000K and 5000K color temperatures with maximum 3-step MacAdam variation allowance. Minimum 80 CRI standard with optional minimum 90 CRI available. 120/277VAC or 347VAC, 50/60Hz electrical input with replaceable high power factor electronic, constant-current driver (<10% THD, >0.90 PF). Minimum 85% driver efficiency. Standard 0-10V dimming with 1-100% range. 200 µA maximum source current.

INSTALLATION: Designed 1" T-grid and drywall ceilings. Drywall ceiling installation requires Drywall Frame Kit (FA) Accessory.

WARRANTY: Limited five (5) year warranty.

PHOTOMETRICS: Photometry tested to the IESNA LM-79-08 standard by an ILAC/ISO17025 accredited laboratory. For additional photometric data, please go to www.kenall.com.

LISTINGS: Luminaire is certified to UL Standards by Intertek Testing Laboratory for Damp Location and non-IC installations. NSF2 Splash/Non-Food Zone.



ORDERING INFORMATION (Ex: MT24-67L-40K8-DIM1-DV)

Model	Model Lamp Power		Lamp Color			Voltage	Options		Accessories	
Model MT22 2'×2' MT24 2'×4'	Lamp Power <u>2×2</u> 45L 45 Watt White LED		Lamp Color 30K8 3000K / 80 CRI min. 30K9 3000K / 90 CRI min.			Voltage DV 120-277 Volts 347 347 Volts	Options LEL* Integral Battery Backup (min. 32°F/0°C FS Fuse & Holder		o (min. 32°F/0°C ambient)	
	<u>2×4</u> 45L 67L	45 Watt White LED 67 Watt White LED	35K8 35K9 40K8 40K9	3500K / 80 CRI min. 3500K / 90 CRI min. 4000K / 80 CRI min. 4000K / 90 CRI min.			Acces FA	sories Drywall Frame Kit		
	90L	90 Watt White LED	Driver 1 DIM1				* Heig	ght of fixture is 6.75" with	LEL option	



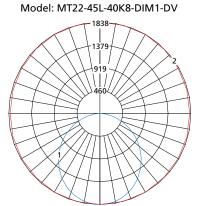
MEDMASTER[™] TROFFER

MT SERIES

PERFORMANCE

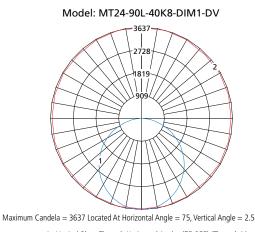
	Lamp Power		Initial De	livered Lun	nens, By La	Efficacy	Input	Drive Current	Estd. L70		
Model		30K8	30K9	35K8	35K9	40K8	40K9	(Im/W)	Power (W)	(mA)	LED Life (hrs)
MT22	45L	5,274	4,860	5,437	4,984	5,622	5,073	100 - 116	49	100	80,000
MT24	45L	5,371	4,950	5,538	5,076	5,726	5,166	101 - 117	49	100	100,000
	67L	8,036	7,405	8,284	7,594	8,567	7,729	103 - 119	72	75	100,000
	90L	10,437	9,618	10,760	9,863	11,127	10,039	99 - 115	97	100	80,000

Information subject to change without notice. Visit www.kenall.com for IES files and additional information.



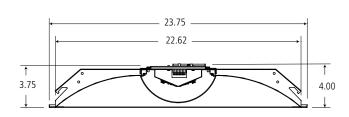
Maximum Candela = 1838 Located At Horizontal Angle = 90, Vertical Angle = 2.5

2 - Horizontal Cone Through Vertical Angle (2.5) (Through Max. Cd.)



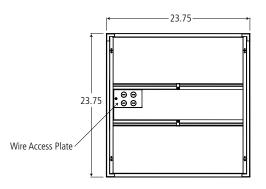
1 - Vertical Plane Through Horizontal Angles (75-255) (Through Max. Cd.)
 2 - Horizontal Cone Through Vertical Angle (2.5) (Through Max. Cd.)

DIMENSIONAL DATA

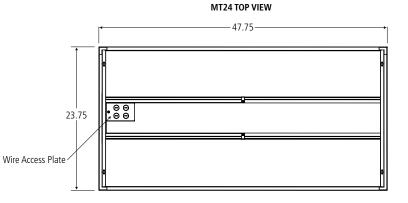


CROSS SECTION

MT22	TOP	VIEW



RECOMMENDED CEILING CUTOUT (DRYWALL INSTALLATION) MT22 24.50" × 24.50" MT24 24.50" × 48.50"





www.kenall.com P: 800-4-Kenall F: 262-891-9701 10200 55th Street Kenosha, Wisconsin 53144 A brand of Diegrand[®] This product may be covered by patents found at www.kenall.com/patents. Content of specification sheets is subject to change; please consult www.kenall.com for current product details.