



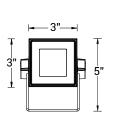


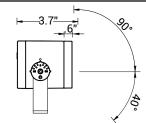
RGBW

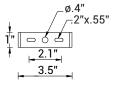
10w LED 520 Lumens

IP66 • Suitable For Wet Locations

IK08 • Impact Resistant (Vandal Resistant) Weight 2.2 lbs







Mounting Detail

Construction

Aluminum

Less than 0.1% copper content – Marine Grade 6060 extruded & LM6 Aluminum High Pressure die casting provides excellent mechanical strength , clean detailed product lines and excellent heat dissipation.

Pre paint

8 step degrease and phosphate process that includes deoxidizing and etching as well as a zinc and nickel phosphate process before product painting.

Memory Retentive -Silicon Gasket

Provided with special injection molded "fit for purpose" long life high temperature memory retentive silicon gaskets. Maintains the gaskets exact profile and seal over years of use and compression.

Thermal management

I M6 Aluminum is used for its excellent mechanical strength and thermal dissipation properties in low and high ambient temperatures. The superior thermal heat sink design by Ligman used in conjunction with the driver, controls thermals below critical temperature range to ensure maximum luminous flux output, as well as providing long LED service life and ensuring less than 10% lumen depreciation at 50,000 hours.

<u>Surge Suppression</u> Standard 10kv surge suppressor provided with all fixtures.

BUG Rating B4 - U4 - G5

All Ligman products go through an extensive finishing process that includes fettling to improve paint adherence.

UV Stabilized 4.9Mil thick powder coat paint and baked at 200 Deg C. This process ensures that Ligman products can withstand harsh environments. Rated for use in natatoriums.

The Inspired by nature Finishing is a unique system of decorative powder coating. Our metal decoration process can easily transform the appearance of metal or aluminum product into a wood grain finish.

This patented technology enables the simulation of wood grain, and even marble or granite finish through the use of decorative

The wood grain finish is so realistic that it's almost nne wood grain finns is so realistic that its almost undistinguishable from real wood, even from a close visual inspection. The system of coating permeates the entire thickness of the coat and as a result, the coating cannot be removed by normal rubbing, chipping, or scratching.

<u>The Coating Process</u>
After pre-treatment the prepared parts are powder coated with a specially formulated polyurethane powder. This powder provides protection against wear, abrasion, impact and corrosion and acts as the relief base color for the finalized metal

The component is then wrapped with a sheet of non-porous film with the selected decoration pattern printed on it using special high temperature inks.

This printed film transfer is vacuum-sealed to the surface for a complete thermo print and then transferred into a customized oven. The oven transforms the ink into different forms within the paint layer before it becomes solid. Finally, the film is removed, and a vivid timber look on aluminum remains

Wood grain coating can create beautiful wood-looking products of any sort. There are over 300 combinations of designs currently in use. Wood grains can be made with different colors, designs, etc.

Our powder coatings are certified for indoor and outdoor applications and are backed by a comprehensive warranty. These coatings rise to the highest conceivable standard of performance excellence and design innovation.

Added Renefits

- Resistance to salt-acid room, accelerated aging Boiling water, lime and condensed water resistant
- Anti-Graffiti, Anti-Slip, Anti-Microbial, Anti-Scratch Super durable (UV resistant)
- TGIC free (non-toxic)

Hardware

Provided Hardware is Marine grade 316 Stainless steel.

Anti Seize Screw Holes

Tapped holes are infused with a special anti seize compound designed to prevent seizure of threaded connections, due to electrolysis from heat, corrosive atmospheres and moisture.

Crystal Clear Low Iron Glass Lens

Provided with tempered, impact resistant crystal clear low iron glass ensuring no green glass tinge.

Optics & LED

Precise optic design provides exceptional light control and precise distribution of light. LED CRI > 80

Lumen - Maintenance Life

L80 /B10 at 50,000 hours (This means that at least 90% of the LED still achieve 80% of their original flux)

Square surface architectural floodlight range. Four sizes of square artistic precision with wide range of beam distributions.

A range of square outdoor IP66 floodlight projectors that meets both aesthetic and functional applications. This cubic floodlight range is available with 4 different sizes, starting with a small 2.4" square profile at 3w, and increases proportionately to 3" at 11w, 4.5" at 21w and 5.5" square at 40w. This glare free luminaire is available in Narrow 10° beam, Medium 19°, Wide 33°, Very Wide 71° and Elliptical 41°x14° beam patterns.

This luminaire is engineered to meet harsh outdoor environments, as well as being able to be used as a decorative indoor product. The Lador is provided with a remote mount driver and has accessories that include; dichroic color filters, linear spread lens, honeycomb louvres and anti-glare visors.

This floodlight also has a unique aiming and locking system for precise mounting and beam aiming.

The Lador product family consists of; floodlights, wall sconces, ceiling mounted squares and cluster column event poles.

This luminaire is available with a natatorium rated coating.

Additional Options (Consult Factory For Pricing)









A51214 **Linear Spread**

A50941 Ground Spike

Anti Glare Viso

































ULD-50012

A64491 - TPC + DMX Controller

A64591 - POE Connect

A64691 - TPC + DMX 2

Lador 2 Floodlight



PROJECT							DATE	
QUANTITY		TYP	E	N	ОТЕ			
ODDEDING EXA	MDIFILII	D-500	10 M	ED - N	I - DCRW30	- 02 - 120/277		
ORDERING EXAMPLE ULD-50012- 10w LED - N - RGBW30 - 02 - 120/277v								
ULD-50012								
	LAMP	BEA	М	RGB	w color	FINISH COLOR		VOLTAGE
	10w LED	N - Narrow 8° RGBW30 - Warm White		Warm White 3200K	01 - BLACK RAL 9011		120/2 77 v	
	520lm			Neutral White 4000K			Other - Specify	
		W - Wide	26°		Cool White 6850K	03 - WHITE RAL 9003		
		VW - Very Wide 65°			04 - METALLIC SILVER RAL 9006			
		E - Elliptical 43° x 11°				05 - MATTE SILVER RAL 9006		
		·				06 - LIGMAN BRONZE		
						07 - CUSTOM RAL		
	1				1	INSPIRED BY NATURE FINISHES		1
						SW01 - OAK FINISH		
						SW02 - WALNUT FINISH		
					1	SW03- PINE FINISH	-	
						DF - DOUGLAS FIR FINISH		
					<u> </u>	CW - CHERRY WOOD FINISH		THERE IS AN ADDITIONAL
ADDITIONAL OPTIONS						NW - NATIONAL WALNUT FINISH	1	COST FOR THESE FINISHES
						SU01 - CONCRETE FINISH		
NAT - Natatorium Rated	A52931 - Anti Glare Visor					SU02 - SOFTSCAPE FINISH	Male in	
A51214 - Linear Spread Lens	AMB - Turtle Fri	endly Ambe	er LED		SU03 - STONE FINISH	55050		
A51921 - Honeycomb Louvre	comb Louvre A50181 - Surface Pedestal 24" Extended Arm					SU04 - CORTEN FINISH		I
A50941 - Ground Spike A50281 - 1/2" Threaded 24" Extended Arm								
A68391 - STICK-DE3	A64791 - RDM D	MX Splitter						

More Custom Finishes Available Upon Request

A65191 - TPC Touch Panel

A64991 - CLOUD

A65391 - EDN Ethernet Data Node

A66991 - LPCX Lighting Playback







DMX Controls





TPC Touchscreen & EXT Controller DMX & DALI 1 Universe

The TPC (Touch Panel Controller) is an elegant touch screen lighting controller with a customisable, 4.3" capacitive touch panel, 512 channels of eDMX output and vast interfacing potential, all over a single Power-over-Ethernet (PoE) network connection.

The EXT is an extension for the Pharos TPC and together they form a standalone, mainspowered lighting controller with versatile output and show control options. The EXT provides local DMX and DALI output for the TPC, as well as power and other hardware interfaces.





TPC Touchscreen & LPC Controller DMX 2 Universe

The LPC (Lighting Playback Controller) is an all-in-one control solution for themed entertainment and LED lighting installations. It features individually controllable and independently running timelines and scenes. Supported fixtures include LEDs in any configuration (RGB, RGBW, tunable white), moving heads, yokes or scanners and fountain jets. Output includes DMX512, Art-Net, DALI & RDM.

POE Connect

The POE (Power-over-Ethernet Switch) provides a simple power and networking solution for four Power-over-Ethernet devices with two separate Ethernet uplink ports. It is perfect for connecting power and data between Pharos Controllers and Pharos Remote Devices.



A64591



A64791

RDM DMX Splitters

The RDM (Remote Device Management) is a 4 port DMX512 Splitter compatible with the RDM standard to provide DMX output to luminaires and other devices. DMX splitters are an essential requirement for most control systems, allowing multiple separate cable runs from a single DMX output and ensuring electrical isolation.

TPS Touch Panel Station

The Pharos TPS (Touch Panel Station) is an elegant interface with a customizable, 4.3" capacitive touch screen, that works with any Pharos Controller



A65191



A64991

CLOUD

The CLOUD makes it easy to achieve remote control and management which is truly remote and

Once connected, users can adjust hardware settings remotely, schedule tasks, control multiple projects, view system status, set remote user permissions, and more; through a standard internet connection without any additional hardware.

LPCX Lighting Playback Controller X

The Pharos LPC X (Lighting Playback Controller X) offers an extreme level of power and integration, making it an ideal solution for landmark lighting installations with significant channel counts. It integrates with the full range of Pharos products and offers an optional real-time video input



A66991



A65391

EDN Ethernet Data Node

The Pharos EDN (Ethernet Data Node) is a convenient and scalable solution, providing cost-effective Ethernetdistributed DMX ports for large control projects. The EDN is an easily configurable networking node that is specifically designed to add physical DMX ports to Pharos Controllers and integrates natively with the full Pharos range.

Extremely compact, it packs up to 20 DMX512 output ports into a 1U 19" form factor. For higher port count installations, nodes can be daisy-chained to provide as many physical DMX ports as you need.

EDNs are discoverable through Pharos Designer software and associated to a Controller to be seamlessly configured as part of your patch. Ports can be flexibly assigned to any controller in your project providing an elegant data distribution solution over an Ethernet network with minimal setup required.

DMX/RDM Decoder - 24 VDC - Remote IP65 Box

- · Control mode: RGBW / RGB / Custom / Dimming
- Compatible with DMX protocol (ANSI E1.11) and RDM function (ANSI E1.20)
 Output power: 33 W x 4 Channels (132 W max)
- Input voltage: 12-36 VDC
- Output voltage: 7.5-33 VDC



DMX Controls





SLESA-U9

The Nicolaudie SLESA-U9 is a standalone USB based DMX256 lighting controller with 20 scenes and 1 zone. This simple and reliable control allows dynamic lighting scenes to be programmed quickly and easily through the ESA2 software for uninterrupted independent operation.



A60491



A66891

SLESA-U11

The Nicolaudie SLESA-U11 is a standalone engine (NSA) offering incredible power based DMX2048+ lighting controller with 99 scenes 5 zones, extended triggers and 16-bit channels management. Intuitive backlit keyboard with 10 presets and zone selection. Lighting scenes can be programmed quickly and easily through ESAPRO2 software via USB or Ethernet connection and mobile applications.

DMX Splitter & Amplifier in IP Box

Digital signal distributor is used with DMX512 digital lighting control signal for amplification and 2 channel distribution output. Each input/output interface adopts high voltage isolation technology, applied to DMX512 signal via remote transmission attenuation after the plastic amplification processing. Complete electrical isolation is used between the input interface and the distribution between output interface.



A63991



DINA-DR MICRO DMX Lighting Controller & Power Adapter

The DINA-DR MICRO is the perfect standalone lighting controller for simple DMX installations. It offers an affordable and programmable solution to replace automatic controllers.

Delivered with a DIN rail adapter, the DINA-DR MICRO can be mounted in an electrical cabinet and affords significant ease of installation.

Create your static or dynamic lighting scenes with ESA Pro 2 software and upload them to the DINA-DR MICRO through its USB connection. Specifications: 10 scenes, 1 zone, 60 channels.

STICK-DE3

The feature rich lighting controller has been designed to provide a control solution for the most demanding of projects, whilst maintaining an easy to use panel of touch sensitive buttons. The controller integrates a graphical color screen allowing scene photos to be displayed. Easily view the selected zone, scene name and design without the need to navigate through complex menus.

Change the speed, color and dimmer using the circular palette. The lighting levels, color and effects can be programmed from a PC, Mac, Android, iPad or iPhone using the included software



A68391

Lador Product Family



- ULD-50001-3w-222lm
- · ULD-50002-6w RGBW-253lm



Lador 2

- ULD-50011-11w-904lm
- · ULD-50012-10w RGBW-520lm



- ULD-50021-21w-1975lm
- · ULD-50022-18w RGBW-1016Im



- · ULD-50031-39w-3568lm
- ULD-50032-36w RGBW-1929Im



Lador 5/50

- ULD-30001-3w-222lm
- · ULD-30041-4w RGBW-170lm



Lador 6/51

- ULD-30011-11w-904lm
- ULD-30051-10w RGBW-520Im



Lador 7/52

- ULD-30021-11w-904lm
- ULD-30061-22w RGBW-1133lm



Lador 8/53

- ULD-30031-39w-3568lm
- ULD-30071-28w RGBW-1600lm



Lador 9/32

- ULD-80001-3w-222lm
- ULD-80041-4w RGBW-170Im



Lador 10/33

• ULD-80011-11w-904lm

• ULD-80051-10w RGBW-520Im



Lador 11/34

• ULD-80021-21w-1975lm





Lador 12/35

- ULD-80031-39w-3568lm
- ULD-80071-28w RGBW-1600Im



- ULD-20011-4x21w-4x1975lm [13]
 ULD-20021-4x39w-4x3568lm [13]
 ULD-20012-4x21w-4x1975lm [19.6]
 ULD-20012-4x39w-4x3568lm [16.6]
 ULD-20011-4x11w-4x1975lm [26.2]
 ULD-20011-4x39w-4x3568lm [26.2]



Lador 1 TKM

• ULD-50041-3w-222lm



Lador 2 TKM

• ULD-50051-11w-904lm



• ULD-50061-21w-1975lm



Lador 4 TKM

• ULD-50071-39w-3568lm



Lador 20/42

- ULD-50081-3w-222lm • ULD-50201-4w RGBW-170Im

Lador 21/43

- ULD-50091-11w-904lm • ULD-50211-10w-520Im



Lador 22/44

- ULD-50101-21w-1975lm
- · ULD-50221-22w RGBW-1133Im



Lador 23

- ULD-50111-39w-3568lm
- ULD-50231-28w RGBW-1600lm