TRON-LED Tron Architectural Bollard

Client:	Order #:	
Project Name:	Type:	_ Oty:
	FT	

Performance Data

CRI

80+

CCT

4000K

Projected Lifetime

187,000 Hours (L70)

Dimming

0-10V Dimming Standard, 10% to 100%

Operating Temperature

-40°C to +40°C Ambient

Safety Listed

CSA, Suitable for dry, damp, wet locations

Description

Deco's bold Tron architectural bollard provides crisp, uniform light and eliminates shadows and scalloping in all pathway applications. For use in entryways, parks, schools, apartment complexes, municipal buildings, hospitals, shopping malls and all exterior commercial and residential buildings.

Features

- Provides 360° of low level lighting, Type VS distribution.
- Extruded aluminum housings with flush mounting base.
- · Vandal resistant screws.
- · Clear polycarbonate lenses.

• Standard color is bronze; also available in black.

CSA

- IP67 for wet locations.
- System Wattage: 20.2W
- Includes Mounting Kit with 8" Anchor Bolts

TRON-L 43 20 40 UNV 3 3

Ordering Information

A FIXTURE SERIES

TRON-L Tron Architectural Bollard

B HEIGHT

43 43"

© WATTAGE/LUMENS

20 20W/1539²

CCT

40 4000K

E VOLTAGE

UNV 122-277V

FINISH

BZ Bronze¹
BL Black

G OPTIONS

SP Surge Protection

WSF Wired Single Fuse

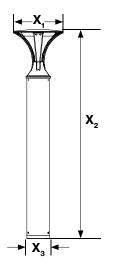
WDF Wired Double Fuse

G GFCI Outlet

¹ Standard color

² Delivered Lumens (4000K)

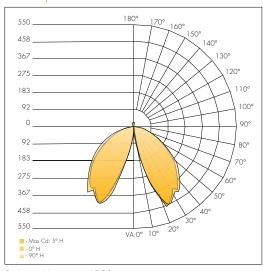
Dimensions



	Inches
X,	10.25
X ₂	43.125
X ₃	4.75

Photometrics

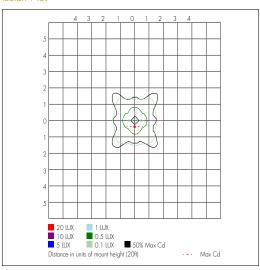
Polar Graph - 20W 4000K



Delivered Lumens: 1539

CRI: 80

Isolux-Plot



GFCI Outlet





Open

Anchor Bolt Installation

