#### Ρ LE С RCHITECTURAL LIGHTING

Project Name \_

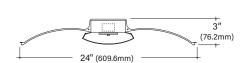
Date \_

\_ Туре \_



ADEO A 24

2x4 Architectural Recessed



#### **Key Features**

- .
- Boards and driver are specifically for Indigo Clean® Indigo Clean® emits 405nm light which targets bacteria & produces intra-cellular Reactive Oxygen Species (ROS)
- Standard, white luminaire that provides on-demand disinfection when light is on Laboratory-tested disinfection Unlike UV disinfection, light is safe for occupants

- Proven effectiveness per independent lab test results
- Provides a cleaner, safer environment, even in areas normal cleaning doesn't reach



Example Part #: AD24-A-IC37-G1-U-ND-1-0-W

AD24	ITING VOLTAGE DRIVER CIRCUITING	BATTERY & FINISH FIXTURE CONT EMERGENCY OPTIONS	ROLS
			-
SHIELDING	ουτρυτ	MOUNTING	VOLTAGE
A - Satine Lens	IC37 - Indigo Clean LED, 3700K IC43 - Indigo Clean LED, 4300K Lumen Output pg. 2	G1 - 15/16" Grid G9 - 9/16" Grid GS - Screw Slot Grid FL - Flanged S - Surface Mount <i>Mounting pg. 2</i>	<b>U</b> - Universal ( <i>120 thru 277V</i> ) <b>1</b> - 120V <b>2</b> - 277V <i>Voltage pg. 3</i>
	-		
DRIVER <sup>1</sup>	CIRCUITING	BATTERY & EMERGENCY	FINISH
OL1 - Osram (10%, 0-10v) ND - Non-Dimming Driver pg. 3	<ul> <li>1 - Single Circuit</li> <li>E - Emergency (entire fixture)</li> <li>N - Night Light (entire fixture) Circuiting pg. 3</li> </ul>	0 - None 1P - Bodine 10W 1I - lota 10W 1IC - lota 10W, CEC Listed 1G - Bodine GTD Battery & Emergency pg. 3	<b>W -</b> White Finish pg. 3
FIXTURE OPTIONS <sup>2</sup> TW - Through-wiring CP - Chicago Plenum AM - Antimicrobial Paint AR - Air Return FW6 - 6' Flex Whip GMF - Slow Blow Fusing Fixture Options pg. 3	<b>CONTROLS</b> Pinnacle is able to accommodate different control solutions from different manufacturers. Consult Factory for more information.		

<sup>1</sup> While we do offer dimmable driver options, please note that dimming is not recommended with Indigo-Clean fixtures as it can reduce the efficiency of disinfection. <sup>2</sup>Flex Whip (FW6) option not available with Chicago Plenum (CP) option.

Specifications and dimensions subject to change without notice. Specification sheets that appear on pinnacle-ltg.com are the most recent version and supersede all other previously printed or electronic versions.



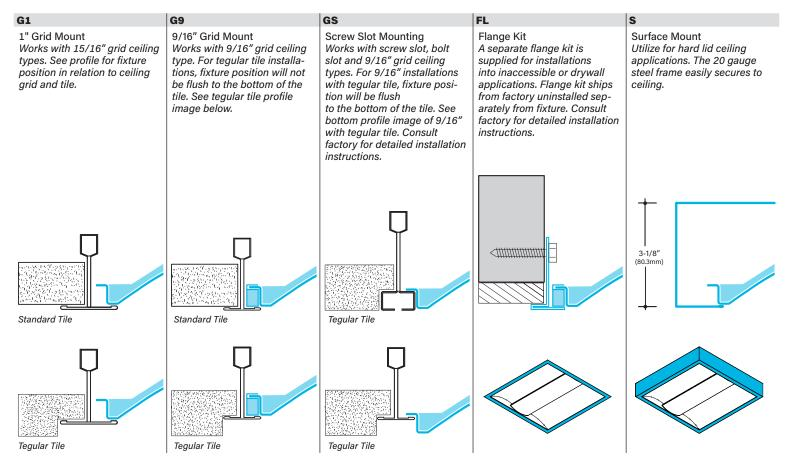
## Output

80 CRI R9 ≥ 23

Indigo Clean LED				
	Color	Watts	Shielding	g
			Α	
			Satine Lens	
			Lumens	LPW
IC37	3700K	60.2	5549	92.2
IC43	4300K	60.2	5631	93.5

## Mounting

- Designed to install into acoustical grid and inaccessible ceilings •
- Grid retention clips integral to housing and require mechanical attachment Tie off fixture to structure with retention wires
- Maximum fixture weight is 28 lbs Surface Mount Box adds 10 lbs
- Refer to installation instructions during installation at the job site
- Approved for dry/damp location unless otherwise noted .





## Voltage

· Some ADEO configurations will not accommodate all voltage options; consult with factory

U	Universal
1	120 volt
2	277 volt

## Driver

- Driver Lifetime: 50,000 hours at 25°C ambient operating conditions
- For more Driver options, see Pinnacle Resource Guide

 Some ADEO configurations will not accommodate all driver options; consult with factory

OL1	Osram Optotronic 10%, 0-10v
ND	Non-Dimming

#### Circuiting

- Select fixture circuiting from options below
- Some ADEO configurations will not accommodate all circuiting options; consult with factory

1	Single Circuit		
E	Emergency Circuit only		
N	Night Light Circuit only		

## **Battery & Emergency**

- Select battery or emergency options if required
- Battery duration is 90 minutes

0	No Battery	For App
1P	Philips Bodine 10w Integral, CEC Listed	• Multi
11	lota 10w Integral	- 10 (w
1IC	lota 10w Integral, CEC Listed	
1G	Philips Bodine GTD	

- Test button is integral to fixture
- For more Battery options, see Pinnacle Resource Guide

For Approximate Battery Lumen Output

- Multiply battery wattage X fixture LPW shown on Lumen Table
- 10 (watts) x 92.3 (LPW) = 923 battery lumen output

**Battery & Emergency Ordering Examples** 

```
    Single circuit, 10w integral battery Ordering Code: 1-1P
    Emergency circuit only, 10w integral battery Ordering Code: E-1P
```

## Finish

Powder-coat white painted finish on exposed trim

```
W White
```

#### **Fixture Options**

Additional options to enhance the fixture and finish of the product

тw	Through-Wiring
СР	Chicago Plenum
AM	Antimicrobial Paint
AR	Air Return
FW6	Flex Whip 6'
GMF	Internal Slow Blow Fuse

## Controls

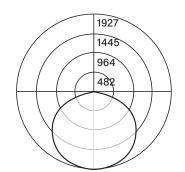
Pinnacle is able to accommodate different control solutions from different manufacturers. Consult Factory for more information.

Specifications and dimensions subject to change without notice. Specification sheets that appear on pinnacle-ltg.com are the most recent version and supersede all other previously printed or electronic versions. Designed in Denver, CO • USA | pinnacle-ltg.com | O: 303-322-5570 F: 303-322-5568 AD24\_IC\_SPEC\_NOV2020

## **Photometrics**

#### Satine Lens

Test #: ITL93380 AD24A-IC43 Part #: Total Lumens: 5631 lm Total Watts: 60.2 W Efficacy: 93.5 LPW



#### Candela Distribution

Vert Horizontal Angle Angle

#### 22.5 67.5

Angle In Degrees	Average 0-Deg	Average 45-Deg	Average 90-Deg
45	2472	2575	2644
55	2342	2501	2616
65	2154	2427	2623
75	1839	2411	2808
85	1439	2468	3057

For all available IES files, please visit our website at pinnacle-ltq.com. Photometry testing in accordance to IESNA-LM-79-08 at an NVLAP accredited testing laboratory. Testing conducted at 25°C ambient conditions

# Applications & Certificates

Construction: Formed 20 gauge cold rolled steel housing. Highly reflective die-formed white painted reflector. Wiring access available on top of housing. Captive and hinged center lens swings open for room-side maintenance of lens, driver and LED boards.

Shielding: Co-extruded acrylic lens with ribbed side channels evenly illuminates the side reflector giving the appearance of a fully luminous aperture. Available with standard satine lens or optional clear lens with linear slot or round perfinsert.

Mounting: Designed to install into acoustical grid and inaccessible ceilings. Specify G1, G9 or GS for acoustical grid ceiling. Specify FL for inaccessible ceilings. Grid retention clips integral to housing and require mechanical attachment. Tie off fixture to structure with retention wires. Maximum fixture weight is 28 lbs - Surface Mount box adds 10 lbs

Indigo Clean LED: Spectrum focused lighting for continuous environmental disinfection. 25°C test environment. Lumen output/wattage has a margin of +/- 5%. All luminaire configurations tested in accordance with IES LM-79. Diodes tested in accordance with IES LM-80. Lifetime calculated using IES TM-21. Minimum lifetime greater than 60,000 hours. L70 = 80,000 hours. MacAdam 3-Step Ellipses. Not all products are lighting facts listed. For all available IES files, please visit our website at pinnacle-ltg.com.

Output: One lumen package available. 80 CRI is available for 3700K and 4300K. 80 CRI = R9≥23.

Voltage: Universal (U), 120 volt (1), 277 volt (2) and 347 volt (3) options available. Must specify OL3 in Driver section when 347 volt (3) is selected. Some ADEO configurations will not accommodate all voltage options; consult with factory.

Driver: Standard Driver Option is Osram 0-10V, 10% = OL1. Electronic driver, Power

factor is >0.9 with a THD <20%. Driver Lifetime: 50.000 hours at 25°C ambient operating conditions. Ambient operating range: -20°F/-30°C to 102°F/39°C. For more driver options, see Pinnacle Resource Guide. Some ADEO configurations will not accommodate all driver options

Circuiting: Select from single circuit (1), Emergency circuit (E) or Night Light circuit (N). Some ADEO configurations will not accommodate all circuiting options, consult with factory.

Battery & Emergency: Select battery or emergency options if required. If battery or emergency option is not required, enter 0. Battery duration is 90 minutes as standard. Test button is integral to fixture. For more Battery options, see Pinnacle Resource Guide.

Finish: Powder-coat white painted finish on exposed trim.

Controls: Pinnacle is able to accommodate different control solutions from different manufacturers. Consult Factory for more information.

Labels: UL and cUL Listed. Approved for dry/damp location unless otherwise noted.

Fixture Weight: 28 lbs maximum - Surface mount box adds 10 lbs.

#### **Buy American Act Compliant**

Warranty: ADEO LED offered with a 5-year limited warranty. Covers LED, driver and fixture