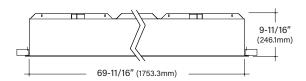
ate \_\_\_\_\_ Type \_





# FINA F72 72" Recessed Architectural Round



# **Key Features**

Driver pg. 3

- Extruded aluminum housing is rolled and welded for seamless finish with 1/4" trim
- Aluminum top cover conceals all electrical components. Highly reflective die-formed white painted steel reflector
- FINA offered with a 5-year limited warranty. Covers LED, driver and fixture
- IC Rated, UL and cUL Listed, approved for dry/damp location
- Maximum fixture weight is 147 lbs
- Room-side maintenance for LED system
- Buy American Act compliant











Example Part #: F72-A-830HO-G-U-OL2-1-0-W

F72	- A	_	_	-	-	-	_	-	_
	SHIELDING	CRI, CCT & OUTPUT	MOUNTING	VOLTAGE	DRIVER	CIRCUITING	BATTERY & EMERGENCY	FINISH	FIXTURE OPTIONS

SHIELDING	CRI, CCT & OUTPUT	MOUNTING	VOLTAGE
A - Flat Satine Lens Shielding pg. 2	_27 2700K _30 3000K _35 3500K _40 4000K CL Custom Lumens CW Custom Watts Lumen Output pg. 2  Example: 830HO is 8 = 80 CRI; 30 = 3000K; H0 = High Output; Blank = Standard Output	G - Grid Ceiling FL - Flanged NF - Non-Flanged SF - Spackle Flange Mounting pg. 2	<b>U -</b> Universal (120 thru 277V) <b>1 -</b> 120V <b>2 -</b> 277V <b>3 -</b> 347V Voltage pg. 3
	-		
DRIVER	CIRCUITING	BATTERY & EMERGENCY	FINISH
OL2 - Osram (1%, 0-10v, standard) OL3 - Osram 347v (10%, 0-10v) EE1- eldoLED ECOdrive (1%, 0-10v) ES1 - eldoLED SOLOdrive (0%, 0-10v) LH1 - Lutron Hi-lume (1%, EcoSystem) L51 - Lutron 5-Series (5%, EcoSystem) PL2 - Advance Xitanium (1%, 0-10v) PS1 - Advance Xitanium (50%/100%) ND - Non-Dimming	1 - Single Circuit     E - Emergency (entire fixture)     N - Night Light (entire fixture)     Circuiting pg. 3	<ul> <li>0 - None</li> <li>1P - Bodine 10W</li> <li>1I - Iota 10W</li> <li>1IC - Iota 10W, (CEC Listed)</li> <li>1G - Bodine GTD</li> <li>Battery and Emergency pg. 3</li> </ul>	<b>W -</b> White Finish pg. 3

FIXTURE OPTIONS	CONTROLS
CP - Chicago Plenum AM - Antimicrobial Paint FW6 - 6' Flex Whip GMF - Slow Blow Fusing Fixture Options pg. 4	Pinnacle is able to accommodate different control solutions from different manufacturers. Consult Factory for more information.

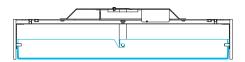
A brand of legrand

# **Shielding**

White virgin acrylic lens with matte finish, removable for LED access

# Α

Flat Lens



# Output

- Specify either 80 or 90 CRI
- Longer lead-time may apply for 90 CRI. Consult factory.

80 CRI = R9≥19 and 90 CRI = R9≥61

Custom Output- Lumens OR Wattage					
CL	Specify CRI, CCT and desired lumens (i.e. CL8353000)	Specify lumens between standard offering listed below. Lumens are specified per color temp			
CW	Specify CRI, CCT and desired wattage (i.e. CW940325)	Specify watts between standard offering listed below			

#### **80 CRI** Watts Shielding Color Output Α Satine Lens Lumens LPW 830 3000K Standard 251.9 24813 98.5 830HO 3000K High 398 37439 94.1 835 3500K Standard 251.9 25515 101.3 835HO 3500K High 398 38499 96.7 840 4000K Standard 251.9 26009 103.3

398

251.9

398

39244

23201

35006

98.6

92.1

88.0

90 CRI					
927	2700K	Standard	251.9	19611	77.9
927HO	2700K	High	398	29590	74.3
930	3000K	Standard	251.9	22853	90.7
930HO	3000K	High	398	34482	86.6
935	3500K	Standard	251.9	22938	91.1
935HO	3500K	High	398	34611	87.0

# Mounting

940

940HO

840HO

Designed to install into acoustical grid and inaccessible ceilings

High

Standard

High

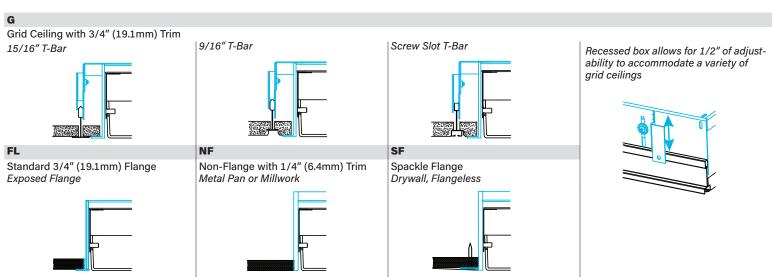
Tie off fixture to structure with retention wires

4000K

4000K

4000K

Maximum fixture weight is 147 lbs



Specifications and dimensions subject to change without notice. Specification sheets that appear on pinnacle-ltg.com are the most recent version and supersede all other previously printed or electronic versions. Designed in Denver, CO • USA | pinnacle-ltg.com | O: 303-322-5570 F: 303-322-5568

F72\_LED\_SPEC\_NOV2020 pg. 2

# Voltage

Some FINA configurations will not accommodate all voltage options; consult with factory

U	Universal
1	120 volt
2	277 volt
3	347 volt

# Driver

- Standard Driver Option = OL2
- Driver Lifetime: 50,000 hours at 25°C ambient operating conditions
- For more Driver options, see Pinnacle Resource Guide on download pages at pinnacle-ltg.com

OL2	Osram Optotronic 1%, 0-10v, nominal 1% dimming range
OL3	Osram Optotronic 347v 10%, 0-10v, requires 347v option
EE1	eldoLED ECOdrive 1%, 0-10v Logarithmic
EE2	eldoLED ECOdrive 1%, 0-10v Linear
ES1	eldoLED SOLOdrive 0%, 0-10v Logarithmic
ES2	eldoLED SOLOdrive 0%, 0-10v Linear
LH1	Lutron Hi-lume Soft-on, Fade-to-black 1%, EcoSystem, LDE1
L51	Lutron 5-Series 5%, EcoSystem, LDE5
PL2	Advance Xitanium 1%, 0-10v
PS1	Advance Xitanium Step Dimming 50%/100%
ND	Non-Dimming

Some FINA configurations will not accommodate all driver options; consult with factory

# Circuiting

- Select fixture circuiting from options below
- Some FINA configurations will not accommodate all circuiting options; consult with factory

1	Single Circuit
E	Emergency Circuit only
N	Night Light Circuit only

# **Battery & Emergency**

- Select battery or emergency options if required
- Battery duration is 90 minutes
- Test button is integral to fixture

0	No Battery
1P	Bodine 10w Integral
11	lota 10w Integral
1IC	lota 10w Integral, CEC Listed
1G	Bodine GTD

· For more Battery options, see Pinnacle Resource Guide on download pages at pinnacle-ltg.com

## For Approximate Battery Lumen Output

- Multiply battery wattage X fixture LPW shown on Lumen Table
- 10 (watts) x 92.3 (LPW) = 923 battery lumen output

## **Battery & Emergency Ordering Examples**

- Single circuit, 10w integral battery
- Ordering Code: 1-1P
- Emergency circuit only, 10w integral battery Ordering Code: E-1P

# Finish

Powder-coat white painted finish on exposed trim

White

Specifications and dimensions subject to change without notice. Specification sheets that appear on pinnacle-ltg.com are the most recent version and supersede all other previously printed or electronic versions. Designed in Denver, CO • USA | pinnacle-ltg.com | O: 303-322-5570 F: 303-322-5568

F72\_LED\_SPEC\_NOV2020 pg. 3



pg. 4

# **Fixture Options**

· Additional options to enhance the fixture and finish of the product

CP	Chicago Plenum		
АМ	Antimicrobial Paint		
FW6	Flex Whip 6'		
GMF	Internal Slow Blow Fuse		

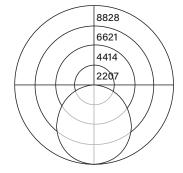
### Controls

Pinnacle is able to accommodate different control solutions from different manufacturers. Consult Factory for more information.

## **Photometrics**

#### Satine Lens

Test # ITL84397 Catalog # F72-A-840 26009 lm Lumens Watts 251.9 W Efficacy 103 LPW



#### Candela Distribution

Vert Angle	Horizontal Angle				
-	0	22.5	45	67.5	90
0	8828	8828	8828	8828	8828
5	8799	8799	8795	8795	8800
10	8698	8694	8695	8695	8694
15	8515	8520	8524	8522	8525
20	8275	8275	8272	8276	8265
25	7939	7950	7954	7952	7955
30	7564	7568	7571	7561	7568
35	7130	7104	7107	7107	7112
40	6595	6601	6602	6603	6616
45	6026	6045	6033	6047	6045
50	5406	5415	5427	5431	5424
55	4764	4762	4747	4765	4757
60	4053	4052	4055	4055	4049
65	3308	3305	3313	3323	3310
70	2575	2553	2546	2556	2549
75	1800	1807	1814	1813	1820
80	1104	1096	1085	1099	1078
85	500	501	499	502	503
90	30	26	35	33	32

#### Luminance Data (cd/sq.m)

Average 90-Deg	
84	
'9	
91	
66	
50	

For all available IES files, please visit our website at pinnacle-ltg.com. Photometry testing in accordance to IESNA-LM-79-08 at an NVLAP accredited testing laboratory. Testing conducted at 25°C ambient conditions

## **Approvals & Certifications**

Construction: Extruded aluminum housing is rolled and welded for seamless finish with minimal trim detail. Aluminum top cover conceals all electrical components. Highly reflective die-formed white painted steel reflector. Wiring access on both sides and top of

Shielding: Single piece diffuse lens creating a fully luminous housing. Available with standard satine lens.

Mounting: Designed to install into acoustical grid and inaccessible ceilings. Specify G for acoustical grid ceiling. Specify FL, NF, or SF for inaccessible ceilings. Tie off fixture to structure with retention wires. Maximum fixture weight is 147 lbs.

LED: 25°C test environment. Lumen output/wattage has a margin of +/- 5%. All luminaire configurations tested in accordance with IES LM-79. Diodes tested in accordance with IES LM-80. Lifetime calculated using IES TM-21. Minimum lifetime greater than 60,000 hours. MacAdam 3-Step Ellipses. Not all products are Lighting Facts listed. For all available IES files, please visit our website at pinnacle-ltg.com.

CRI, CCT & Output: Two lumen packages available. Standard and High (HO). Custom outputs are available. Specify custom lumens or watts between standard offering listed on CRI, CCT & Output page. 80 CRI is available for 3000K, 3500K, and 4000K. 90 CRI is available for 2700K, 3000K, 3500K, and 4000K. 80 CRI = R9≥19 and 90 CRI = R9≥61.

Voltage: Universal (U), 120 volt (1), 277 volt (2) and 347 volt (3) options available. Must specify OL3 in Driver section when 347 volt (3) is selected. Some FINA configurations will not accommodate all voltage options; consult with factory.

Driver: Standard Driver Option is Osram 0-10V, 1% = OL2. Electronic driver, Power factor

is >0.9 with a THD <20%. Driver Lifetime: 50,000 hours at 25°C ambient operating conditions. Ambient operating range: -20°F/-30°C to TBD. For more driver options, see Pinnacle Resource Guide on download pages at pinnacle-ltg.com. Some FINA configurations will not accommodate all driver options.

Circuiting: Select from single circuit (1), Emergency circuit (E) or Night Light circuit (N). Some FINA configurations will not accommodate all circuiting options, consult with factory.

Battery & Emergency: Select battery or emergency options if required. If battery or emergency option is not required, enter 0. Battery duration is 90 minutes as standard. Test button is integral to fixture. For more Battery options, see Pinnacle Resource Guide on download pages at pinnacle-ltg.com.

Finish: Standard powder-coat textured white. Contact factory for additional custom color and finish options.

Controls: Consult factory.

Labels: UL and cUL Listed. Standard and HO lumen packages are IC Rated, approved for dry/damp location unless otherwise noted.

Fixture Weight: 147 lbs. maximum

#### **Buy American Act Compliant**

Warranty: FINA LED offered with a 5-year limited warranty. Covers LED, driver and fixture.

Specifications and dimensions subject to change without notice. Specification sheets that appear on pinnacle-ltg.com are the most recent version and supersede all other previously printed or electronic versions. Designed in Denver, CO • USA | pinnacle-ltg.com | O: 303-322-5570 F: 303-322-5568

F72\_LED\_SPEC\_NOV2020