

Manufactured in the USA - IBEW

PRODUCT LISTED BY A NATIONALLY RECOGNIZED TESTING LABORATORY

Features

- 120 and 277-volt available
- A39T6H accepts 39-watt T6 metal halide lamps
- A70T6H accepts 70-watt T6 metal halide lamps
- Energy efficient
- Long lamp life
- Numerous mounting options and accessories
- Weight: 3.5 lbs

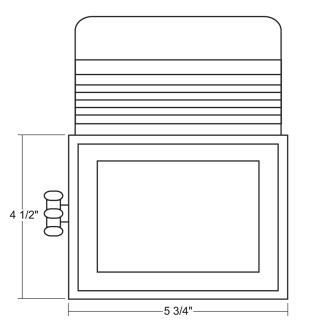
A39T6H 39W T6 **A70T6H** 70WT6

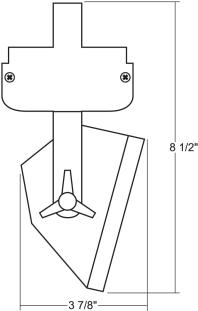


The A39T6H and the A70T6H are ideal for commercial and retail wall wash applications. These units utilize a high performance T6 metal halide lamp with a textured reflector in 39 or 70-watts.

5 Holt Drive, Stony Point, NY 10980 845-947-3034 info@tslight.com

The A39T6H and the A70T6H feature a hinged front for easy relamping and tool free accessory changes. Electronic horizontal ballast and adjustable head. Available in standard black, white and silver finishes. Custom colors are available by request and at an additional charge.





Lamp Types

CDM35/T6/830 39W Clear; 12000Hrs; 3400 Lumens; 81 CRI; 3000°K Color Temp CDM70/T6/830 70W Clear; 12000Hrs; 6200 Lumens; 81 CRI; 3000°K Color Temp

Osram Powerball

MC39T6/U/G12/830 PB MC70T6/U/G12/830 PB 35W Clear; 8000Hrs; 3400 Lumens; 85 CRI; 3000°K Color Temp 70W Clear; 8000Hrs; 6700 Lumens; 85 CRI; 3000°K Color Temp

Ordering Matrix

Model	Finish	Mounting	Accessories
A39T6H A70T6H	B = Black W = White S = Silver CC = Custom Color	See Mounting Options	See Accessory Options

Example: A39T6H-B-T1-LV6

Mounting Options

Accessories

Photometrics to follow.

AD1

Track adapter for commercial grade 1 & 2 circuit track. 120V. For use with Lightweight fiixtures.

T1

Track adapter for commercial grade 1 & 2 circuit track. 120V. For use with larger, heavier fixtures.

TA2 / HTA2 (277)

Track adapter for G-Series specification grade 2-circuit track. 120V or 277V.

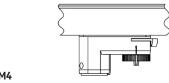
TA3

Track adapter for G-Series specification grade 3-circuit track. 120V.

TA1 / TE2 (2 circuit)

Track adapter for E-Series specification grade track. 1 or 2 circuit. 120V.

2 circuit track adapter for Data Bus. Specification grade track. 120V.



CM4

Canopy mount.



US1

65/8" x11/2" Unistrut adapter.



6 1/4" Portable wall mount/table base floor, wall or table use.

TB8

8" x 8" Portable table base for floor or table use.



Light duty pipe clamp for small fixtures. For pipes up to 15/16" O.D.

MN

Medium duty pipe clamp for small to large fixtures. For pipes up to 2" O.D.

PC9M

Heavy duty pipe clamp for large, heavy fixtures. For pipes up to 2" O.D



* AC11 accessory cartridge is required when adding louvers, barndoors or additional glass lenses.

AC11	Accessory Cartridge
LV11	Louver
GF11	Glass Color Filter
GF11-600	5°x50° Linear Lens
GF11-601	Beam Softener
GF11-673	50°x°50 Spread Lens
GF11-702	UV Blocking Filter
CC18	Coiled Cord
SC-24	Safety Cable

Extension Wands

SP 12	12" Stem
SP 18	18" Stem
SP 24	24" Stem
SP X	Custom Length

Finish

В	Black
W	White
S	Silver
CC	Custom Color

