

Features

- 7.5 Watt dimmable led source
- 4-way Adjustable framing shutters
- Built-in pattern slot
- Zoom lens system (25°-40°)
- Accepts stock or custom patterns
- Numerous mounting options
- Weight: 1.5 lbs

SoHo Mini

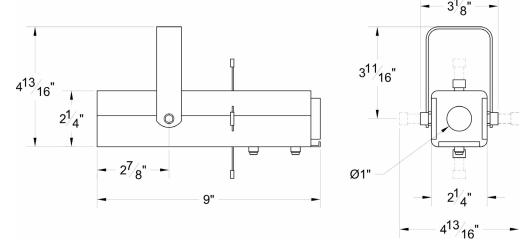
Mini LED Projector



The SoHo Mini LED Pattern and framing projector is ideal for low ceiling heights and short-throw applications where a compact fixture is required. At 7.5 watts, this is the most energy efficient projector in our line. Utilizing a zoom focus lens system allows the user to adjust beam angles from 25-40 $^{\rm o}$ without the use of tools.

5 Holt Drive, Stony Point, NY 10980 845-947-3034 www.tslight.com

The SoHo Mini is ideal for venues such as, restaurants, museums, retail stores, and display booths. Available in black, white, and silver finishes. Custom finishes are available upon request at an additional charge.



LED Types

7.5W; 475 Lumens; 2700°K; 80CRI; 35,000Hrs7.5W; 500 Lumens; 3000°K; 80CRI; 35,000Hrs

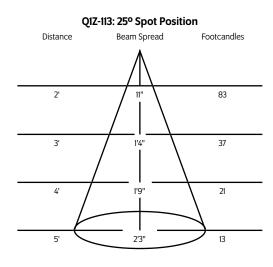
Ordering Matrix

Model	Module	Finish	Mounting	Accessories
Q1Z	109 113	B = Black W = White S = Silver CC = Custom Color	See Mounting Options	See Accessory Options

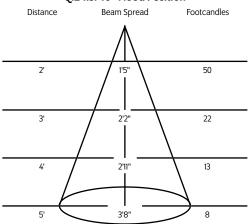
Example: Q1Z-109-B-TA1-DF

Q1Z-____-

Photometric Data



Q1Z-113: 40° Flood Position



Mounting Options

AD1

Track adapter for commercial grade 1 & 2 circuit track. 120V. For use with Lightweight flixtures.

T1

Track adapter for commercial grade 1 & 2 circuit track. 120V. For use with larger, heavier fixtures.

TA2

Track adapter for G-Series specification grade 2-circuit track 120V

TA3

Track adapter for G-Series specification grade 3-circuit track 120V

TA1 / TE2 (2 circuit)

Track adapter for E-Series specification grade track. 1 or 2 circuit. 120V.

ST2

 $2\,\text{circuit}$ track adapter for Data Bus. Specification grade track. 120V.

CM4

Canopy mount.

US1

 $65/8" \times 11/2"$ Unistrut adapter.

TB4

61/4" Portable wall mount/table base floor, wall or table use.

MC

Light duty pipe clamp for small fixtures. For pipes up to 15/16" O.D.

MN

Medium duty pipe clamp for small to large fixtures. For pipes up to 2" O.D.

PC9M

Heavy duty pipe clamp for large, heavy fixtures. For pipes up to 2" O.D.

Accessories

CF1	Color Frame
SN1	SNOOT/HOOD
PH1	Pattern Holder Steel
PD1	Pattern Donut
SP1	Stock Pattern Steel
CP1	Custom Pattern Steel
GF1	Glass Color Filter
DF1	Dichroic Color Filter
CC18	Coiled Cord
IP	Integrated Dimmer

Extension Wands

SP 12	12" Stem
SP 18	18" Stem
SP 24	24" Stem
SP X	Custom Length

Finish

В	Black
W	White
S	Silver
CC	Custom Color

Patterns

For standard and custom patterns please see the pattern specification sheet.









Click here to download pattern datasheet.