



The all new Bolt series. A transformation for greater heights with new technologies, performance and optics. Tunable White color changing compatible with lumen package range of 28,000 – 32,000 lumens depending on CCT.

Quantity	Туре	
Project	Note	

Delivered Lumens

ColorFlip™	3000K	3500K	4000K	4500K	5000K
DMX CCT Signal (%)	0%	25%	45%	60%	100%
0-10V CCT Voltage	0	2.5	4.5	6	10
260W	25800 lm	28365 lm	31410 lm	30905 lm	30400 lm
CRI	85	83	82	80	75

Electrical System

- 28000 lm − 32000 lm (260W) - Power Input: Universal (120-277V) - Operating Temperature: -40°F~104°F

- Surge Protection: 4 KV

LED Technology

- ColorFlipTM (Tunable White: $3000K \longleftrightarrow 5000K$)
- Beam Angle: 30° , 60° and 100° (with diffuser)

- Rated Life > 100,000 Hours (L70)

Advanced Dimming

(Proprietary VX Driver is incorporated to all dimming options for video flicker-free lighting)

- Superior 0-10V: dims to 1%

- DMX: high resolution dims to 0.1% (Supports ANSI E1.20 RDM protocol)

Housing

- Dimensions: 260W: 7.87" (200mm) x 17.68" (449mm) x 11.68" (297mm)

- Material: Die-Cast Aluminum, Tempered Glass

- Weight: 24.25 lbs

Mounting

- Bracket

Warranty

- 5-year limited warranty

Listing

- UL Damp Location Listed
- FCC
- CE





How to Specify:

Ordering Example: BLT-260-TNW-UNV-SPV-30-BLK-BRK-WG

4-5 weeks lead time on over 75% of specifications.

Model	Wa	attage	C	CT / CRI	Voltage			Dimming
BLT						UNV		
BLT	260	260W	TNW	3000K-5000K	UNV	120-277V	SPV	Superior 0-10V dims to 1%
Bolt Series							DMX(XLR)	DMX dims to 0.1% (XLR Sockets)
							DMXR(RJ45)	DMX dims to 0.1% (RJ45 Sockets)

Beam Angle		Finish		Mounting		Accessories		
30	30°	BLK	Black	BRK	Bracket	WG¹	Wire Guard	
60	60°	WHT	White			GSB ²	Glare Shield Baffle	
\mathbf{WD}^*	100° (with diffuser)					GSV ³	Glare Shield Visor	
						DF ⁴	Diffuser	
	ctor in change in put with diffuser -20%					² Please factor in change ³ Please factor in change	in lumen output of -14%. in lumen output of -40%. in lumen output of -25%. in lumen output of -20%.	



Current Consumption

Volt Wattage	120V	277V
260W	2.39A	1.18A

DMX Requirements

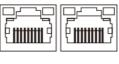
Each Bolt DMX unit has TWO CHANNELS per fixture (1 to control intensity, 1 to control color).

Fixture will be controlled by DMX number controlling intensity. We do not recommend more than 32 fixtures per DMX daisy chain. When placing order, please indicate DMX address (refer to DMX Address example below). DMX address will be listed on the back of each fixture.

	DMX Address					
Fixture	Intensity Control (ex. X)	Color Control (ex. X+1)				
#1	1	2				
#2	3	4				
#3	5	6				

The LED fixture provide RJ45 Socket or XLR socket to connect. (DMX cable NOT included.) The final fixture should be terminated by the use of DMX Terminator (by others).





DMX IN DMX OUT

XLR Sockets







DMX OU

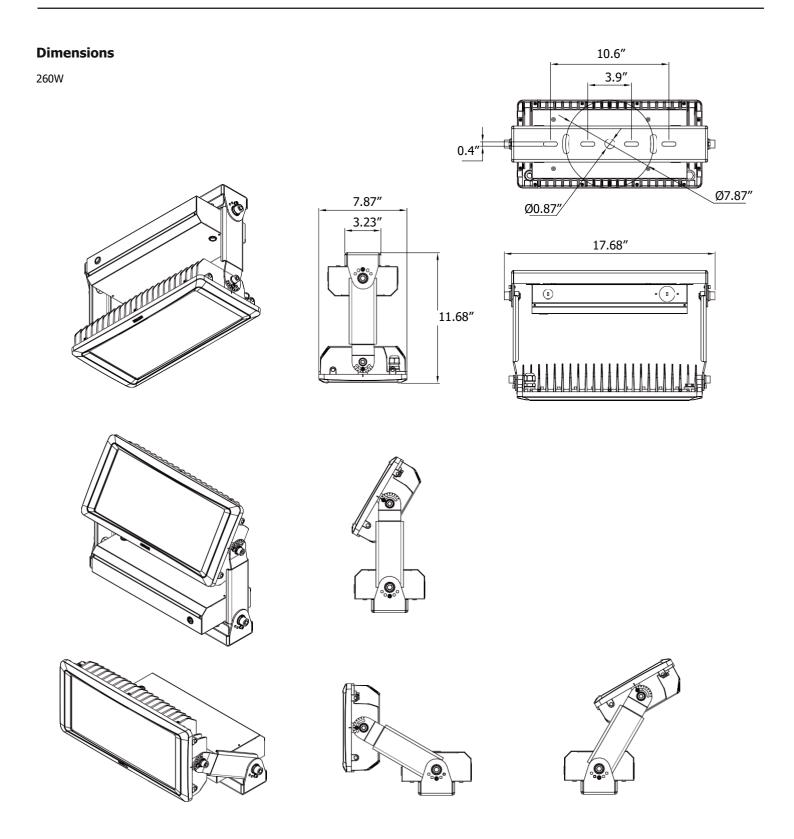
CONNECTION	RJ45 (CAT5e)	5-PIN XLR
Common	WHITE/BROWN (PIN7) & BROWN (PIN 8)	PIN 1
Signal -	ORANGE (PIN 2)	PIN 2
Signal +	WHITE/ORANGE (PIN 1)	PIN 3
Spare	•	PIN 4
Spare	•	PIN 5

Compatible DMX Cabling List

DMX uses a cable consisting of two twisted pairs plus a shield to carry data. The cable must be specifically impedance matched for the digital DMX signal, meaning that microphone cable or other non-rated cable **must not be used to carry DMX**. Network cable (Cat5, 5e or 6 cable) may be used to carry DMX in an installation; however special consideration must be given to shielding and termination. Under no circumstances should solid core cable like Cat5 be terminated into a screw down connector.

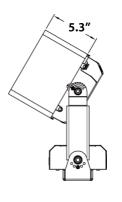
Meteor recommends the use of Belden 9729 for DMX installation. Belden 9729 is a two pair cable, which allows for a spare pair for 'out and back' type terminations if needed. Below is a list of other compatible Belden cables.







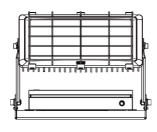
Accessories







Glare Shield Visor



Wire Guard