ADVANCED HIGH CEILING

DUO 4 - RGB Uplight





Elegant Up and Downlight Luminaire

With a unique High Lumen Power Suspension System, the Duo series is an elegant, cable-free and aesthetic up and downlight solution.

With a seamless connector and hidden signal wire, this luminaire seamlessly blends into your environment and space.

Duo gives you perfect optics with intuitive design making it a decorative element that adds a touch of class.

Quantity	Туре	
Project	Note	

Electrical System

- Uplight: 1040 lm / 25W (RGB)
Downlight: 2205 lm / 25W
- Power Input: Universal (120-277V)

Operating Temperature: -13°F~104°FSurge Protection: 2.5KV

- Power Factor Greater than 0.9

Housing

- Diameter: 4.8" (122mm) - Height: 15.1" (383mm) - Material: Aluminum - Weight: 8.5 lbs - Canopy Height: 2.95"

LED Technology

- Uplight: Wavelength R 645 nm, G 520 nm, B 445 nm

- Downlight: 2700K, 3000K, 3500K, 4000K

- 85 CRI, 93 CRI - Beam Angle:

- Down: 15°, 25°, 35°, 60°, WD

- Up: 60°, WD - UGR ≤19

- Rated Life > 60,000 Hours (L70)

Mounting

- Power Line Mount 2ft, 4ft, 6ft, 8ft, 10ft with High Lumen Power Suspension (Canopy Height: 2.95")
- Power Line Mount 2ft, 4ft, 6ft, 8ft, 10ft with High Lumen Power Suspension and Remote Power (Canopy Height: 0.84")

Warranty

- 5 year limited warranty

Listing

- ETL Listed

Advanced Dimming

(Proprietary VX Driver is incorporated to all dimming options for video flicker-free lighting) **With Signal Wire**

- DMX: high resolution dims to 0.1% (RJ45 only) (Supports ANSI E1.20 RDM protocol) Dual Dimming (Controls Up/Down Separately)



ADVANCED HIGH CEILING

DUO 4 - RGB Uplight



How to Specify:

Ordering Example: DUO4-50-408RGB-U-DMXRD-6060-B-PL6

		Watta	ge	С	CT / CRI	V	oltage		Dimming
DUO4							UNV		DMXRD
DOU4	50	Downlight: 25W	Uplight: 25W	278	2700K / CRI85	U	120-277V	With Sig	nal Wire
				308	3000K / CRI85			DMXRD1	DMX dims to 0.1% Dual
				358	3500K / CRI85				(Up/Down Separately)
				408	4000K / CRI85				
				RGB					
								¹ Option o	nly applies to RJ45 Sockets.

Beam Angle				Finish		Mounting			
Downlight		Uplight		B Bla	Black	PL2 (2 or 4 or 6 or 8 or 10	Power Line Mount		
15	15°	60	60°	w	White	PL2RM (2 or 4 or 6 or 8 or 10)	Power Line Mount Remote Power		
25	25°	WD^1	WIDE						
35	35°								
60	60°								
WD^1	WIDE								
¹ Please factor in change in lumen output				В					
with diffuser (-20% with WD; -12% with other degrees).					W				

Delivered Lumens*

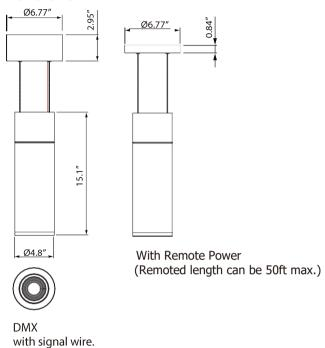
Uplight	Color Wattage	R	(3	В	
	25W	124 lm	821 lm		98 lm	
Downlight	CCT Wattage	2700K	3000K	3500K		4000K
	25W	1900 lm	2060 lm	2180 lm		2205 lm

^{*}Tolerance±8%

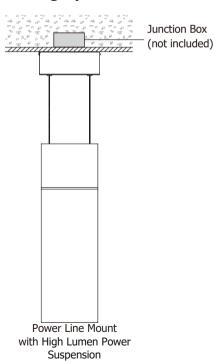
DUO 4 - RGB Uplight

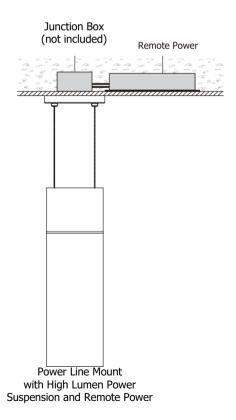


Dimensions



Mounting Options





ADVANCED HIGH CEILING

DUO 4 - RGB Uplight



DMX Requirements*

The DUO 4W+RGB fixture with DMX is a **FOUR CHANNEL DMX unit.** When placing order, please indicate DMX address. (The DMX address will be listed on the back of the fixture.) The LED fixture provide RJ45 Socket to connect. (DMX cable NOT included.) The final fixture should be terminated by the use of DMX Terminator (by others).

	DMX Address								
Fixture		Downlight							
	Red Control (ex. X)	Green Control (ex. X+1)	Blue Control (ex. X+2)	White Control (ex. X+3)					
#1	1	2	3	4					
#2	5	6	7	8					
#3	9	10	11	12					

The LED fixture provide RJ45 Socket to connect. (DMX cable NOT included.)

The final fixture should be terminated by the use of DMX Terminator (by others).

CONNECTION	RJ45 (CAT5e)
Common	WHITE/BROWN(PIN7) & BROWN (PIN 8)
Signal -	ORANGE (PIN 2)
Signal +	WHITE/ORANGE (PIN 1)
Spare	-
Spare	-

RJ45 Sockets



DMX IN DMX OUT

Compatible DMX Cabling List

DMX uses a cable consisting of two twisted pairs plus a shield to carry data. The cable must be specifically impedance matched for the digital DMX signal, meaning that microphone cable or other non-rated cable **must not be used to carry DMX**. Network cable (Cat5, 5e or 6 cable) may be used to carry DMX in an installation; however special consideration must be given to shielding and termination. Under no circumstances should solid core cable like Cat5 be terminated into a screw down connector.

Meteor recommends the use of Belden 9729 for DMX installation. Belden 9729 is a two pair cable, which allows for a spare pair for 'out and back' type terminations if needed. Below is a list of other compatible Belden cables.