



High-performing modular luminaire with lumen output 16600-60300lm for replacement of up to 1500W Metal Halide. Additional features include IP65, outdoor/natatorium rating.

Quantity	Туре	
Project	Note	

Electrical System

- 20100 lm (200W) 40200 lm (400W)
- 60300 lm (600W)
- Power Input: Universal (120-277V); HVT (347-480V)
- -Operating Temperature: -40°F~112°F
- Surge Protection: 10KV
- Remote Emergency Pack: Bodine BSL20MV

LED Technology

- 3000K, 4000K, 5000K
- -75 CRI, 85 CRI
- Beam Angle: 25°, 40°, 60° - Rated Life > 60,000 hours (L70)

Advanced Dimming

(Proprietary VX Driver is incorporated to all dimming options for video flicker-free lighting)

- Standard 0-10V dims to 10% Superior 0-10V: dims to 1%
- DMX: high resolution dims to 0.1% (Supports ANSI E1.20 RDM protocol)

Housing

- Material: Aluminum, Tempered Glass
- Weight: 200W / 18 lbs, 400W / 37.48 lbs, 600W / 57.3 lbs

Mounting

- Bracket Mount
- (AC/Dimming cable length: Standard / 6ft)

Warranty

- 5 years limited warranty.

Listing

- ETL Damp Location Listed
- -CE





How To Specify:

Ordering Example: TSW-400-507-UNV-DMX-25-BLK-BRK

Model	Wa	ttage	C	CT / CRI		Voltage		Dimming
TSW						UNV		
TSW	200	200W	308	3000K / CRI85	UNV	120-277V	STV	Standard 0-10V dims to 10%
Tetriss Static White	400	400W	408	4000K / CRI85	нут	347-480V	SPV	Superior 0-10V dims to dark
	600	600W	507	5000K / CRI85			DMX	DMX <0.1% (XLR Sockets)

Beam	Angle	Fir	nish	Mounting		Accessories		
		BLK		BLK BRK				
25	25°	BLK	Black	BRK	Bracket Mount	GSB*	Glare Shield Baffle	
40	400					GSV*	Glare Shield Visor	
60	60°					SLP	Slipfitter	
						*Please f	actor in change in lumen output of -25%	

Delivered Lumens

CCT	200W	400W	600W
5000K	20100 lm	40200 lm	60300 lm
4000K	17700 lm	35400 lm	53010 lm
3000K	16600 lm	33200 lm	49600 lm

^{*}Tolerance±8%



DMX Requirements*

The Tetriss 2.0 fixture with DMX is a ONE CHANNEL DMX unit.

When placing order, please indicate DMX address. (The DMX address will be listed on the back of the fixture.)

The LED fixture provide XLR socket to connect. (DMX cable NOT included.)

The final fixture should be terminated by the use of DMX Terminator (by others).

XLR Socket



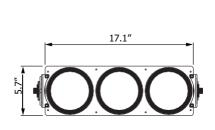
CONNECTION	5-PIN XLR
Common	PIN 1
Signal -	PIN 2
Signal +	PIN 3
Spare	PIN 4
Spare	PIN 5

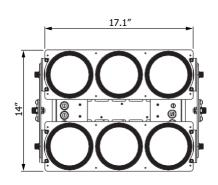
Compatible DMX Cabling List

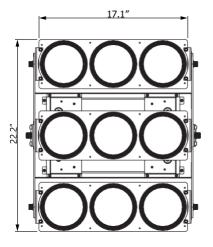
DMX uses a cable consisting of two twisted pairs plus a shield to carry data. The cable must be specifically impedance matched for the digital DMX signal, meaning that microphone cable or other non-rated cable **must not be used to carry DMX**. Network cable (Cat5, 5e or 6 cable) may be used to carry DMX in an installation; however special consideration must be given to shielding and termination. Under no circumstances should solid core cable like Cat5 be terminated into a screw down connector.

Meteor recommends the use of Belden 9729 for DMX installation. Belden 9729 is a two pair cable, which allows for a spare pair for 'out and back' type terminations if needed. Below is a list of other compatible Belden cables.

Dimensions







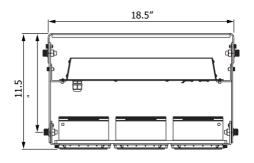
200W / 3 Modules

400W / 6 Modules

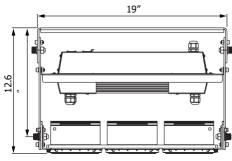
600W / 9 Modules



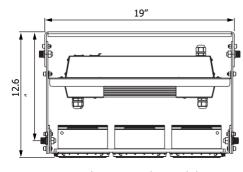
Mounting Options



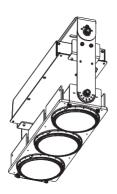


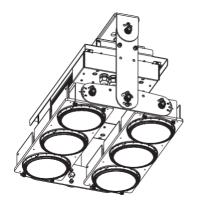


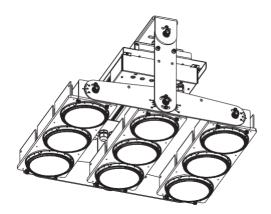
Bracket Mount / 6 Modules



Bracket Mount / 9 Modules



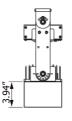


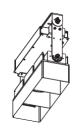


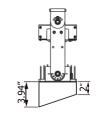


Accessories

Glare Shield Baffle









Glare Shield Visor

