Zeta 10 - Tunable White Version (ColorFlip™)

METE^QR



10-inch aperture Cylinder utilizing Meteor Lighting's proprietary ColorFlip[™] Tunable White solution, that results in superior efficacy and heat management. This product is compatible with all existing 0-10V and DMX control systems. Bringing human centric lighting to your spaces.



Quantity	Туре	
Project	Note	

Delivered Lumens*

	2700K	3000K	3500K	4000K	4500K	5000K	5700K	6500K	*Lumen Multiplier
DMX CCT Signal (%)	0%	10%	25%	45%	60%	70%	85%	100%	45° baseline
0-10V CCT Voltage	0	1	2.5	4.5	6	7	8.5	10	<u>55°</u> 0.95
100W	6968 lm	7360 lm	7761 lm	8090 lm	8153 lm	8016 lm	7943 lm	7880 lm	
80W	5683 lm	6003 lm	6331 lm	6598 lm	6651 lm	6539 lm	6479 lm	6427 lm	
45W	3258 lm	3442 lm	3629 lm	3783 lm	3813 lm	3749 lm	3715 lm	3685 lm	
CRI	85	86	87	88	88	87	86	85	

Electrical System

- 45W, 80W, 100W
- Power Input: Universal (120-277V)
- Operating Temperature: -13°F~112°F
- Surge Protection: 4KV
- Remote Emergency Pack: Bodine BSL20B2UEK55C1I1
- Power Factor Greater than 0.9

LED Technology

- ColorFlipTM (Tuning White: 2700K $\leftarrow \rightarrow$ 6500K)
- 85+ CRI
- Beam Angle: 45°, 55°
- Rated Life > 60,000 Hours (L70)

Advanced Dimming

(Proprietary VX Driver is incorporated to all dimming options for video flicker-free lighting)

- Superior 0-10V: dims to 1% (2 channel)
- 1 channel control dimming. 1 channel control CCT.
- DMX: high resolution dims to 0.1% (2 channel)
- (Supports ANSI E1.20 RDM protocol)

- Diameter: 9.4" (238mm)
- Height: 20.5" (520mm)
- Material: Aluminum
- -Weight: 25 lbs.
- Finish Trim Options

Mounting

- Stem 2ft or 4ft
- Adjustable Aircraft Cable 10ft

Warranty

- 5-year limited warranty

Listing

- ETL Damp Location Listed
- FCC - CE



Housing

How To Specify:

Ordering Example: ZS10-80-TNW-U-DMX-45-W-4-AD10

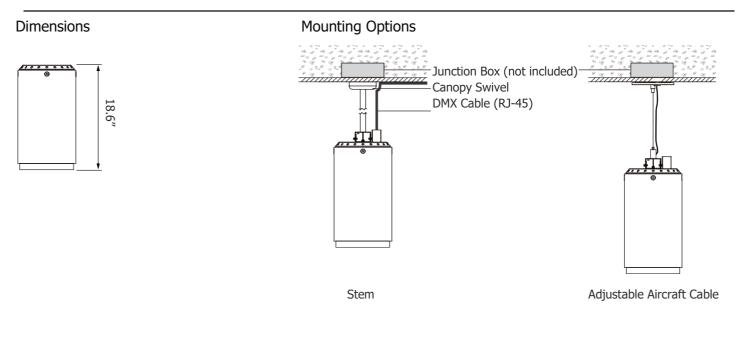
4-5 weeks lead time on over 75% of specifications.

Model	Wattage CCT / CRI		/attage CCT / CRI Voltage		Dimming			
ZS10						U		
ZS10	45	45W	TNW	2700 – 6500K	U	120-277V	SPV	Superior 0-10V dims to 1%
Zeta 10	80	80W					DMX	DMX dims to 0.1% (XLR Sockets)
	100	100W					DMXR	DMX dims to 0.1% (RJ45 Sockets)

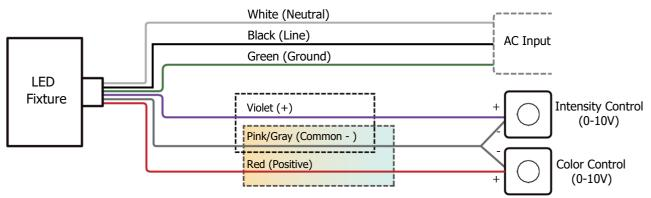
Beam Angle Finish Trim Finish	Mounting	Accessories	
45 45° BLK Black 1 Copper Color Trim 55 55° WHT White 2 Gold Color Trim 3 Silver Color Trim 4 White Color Trim 5 Black Color Trim 5 Black Color Trim		SPD ¹ Surge Protector EMP Remote Emergency Pack	

Zeta 10 - Tunable White Version (ColorFlip[™])

METEOR



Superior 0-10V Wiring Diagram

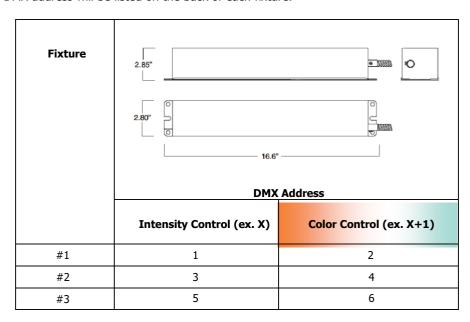


Zeta 10 - Tunable White Version (ColorFlip™)

METEOR

DMX Requirements*

Each Zeta 10 DMX unit has TWO CHANNELS per fixture (1 to control intensity, 1 to control color). Fixture will be controlled by DMX number controlling intensity. We do not recommend more than 32 fixture per DMX daisy chain. When placing order, please indicate DMX address (refer to DMX Address example below). DMX address will be listed on the back of each fixture.



RJ45 Sockets	XLR Sockets	CONNECTION	RJ45 (CAT5e)	5-PIN XLR
	\frown	Common	WHITE/BROWN(PIN7) & BROWN (PIN 8)	PIN 1
		Signal -	ORANGE (PIN 2)	PIN 2
DMX IN DMX OUT	$\begin{pmatrix} 1 & 5 \\ 2 & 4 \end{pmatrix}$ $\begin{pmatrix} 5 & 1 \\ 4 & 2 \end{pmatrix}$	Signal+	WHITE/ORANGE (PIN 1)	PIN 3
		Spare	-	PIN 4
	DMX IN DMX OUT	Spare	-	PIN 5

Compatible DMX Cabling List

DMX uses a cable consisting of two twisted pairs plus a shield to carry data. The cable must be specifically impedance matched for the digital DMX signal, meaning that microphone cable or other non-rated cable **must not be used to carry DMX**. Network cable (Cat5, 5e or 6 cable) may be used to carry DMX in an installation; however special consideration must be given to shielding and termination. Under no circumstances should solid core cable like Cat5 be terminated into a screw down connector.

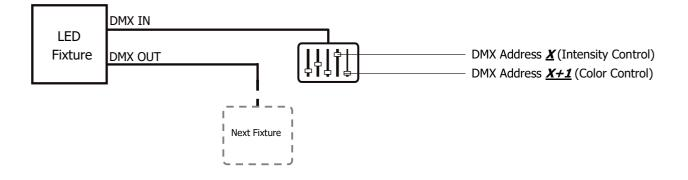
Meteor recommends the use of Belden 9729 for DMX installation. Belden 9729 is a two pair cable, which allows for a spare pair for 'out and back' type terminations if needed. Below is a list of other compatible Belden cables.

Zeta 10 - Tunable White Version (ColorFlip™)

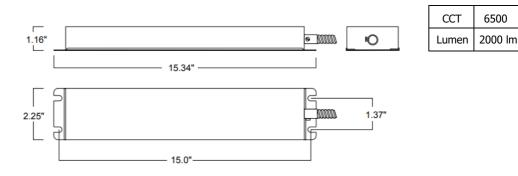
METEOR

Emergency Pack Lumen Output Table

DMX Wiring Diagram



Remote Emergency Pack



Mounting with standard celling recessed Junction BOX

